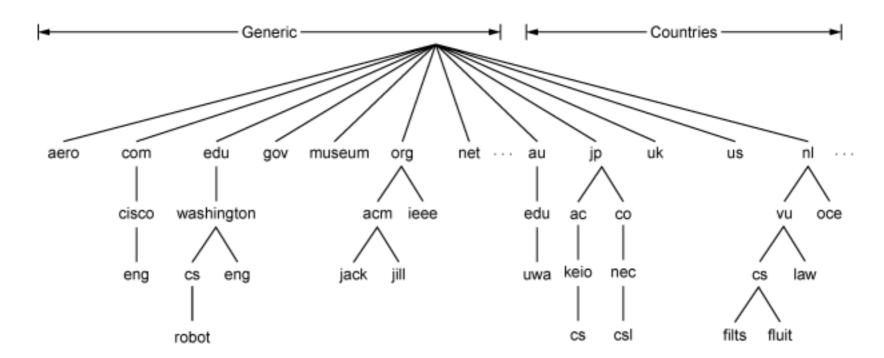
## Application Layer

Networking Marquette University 2017

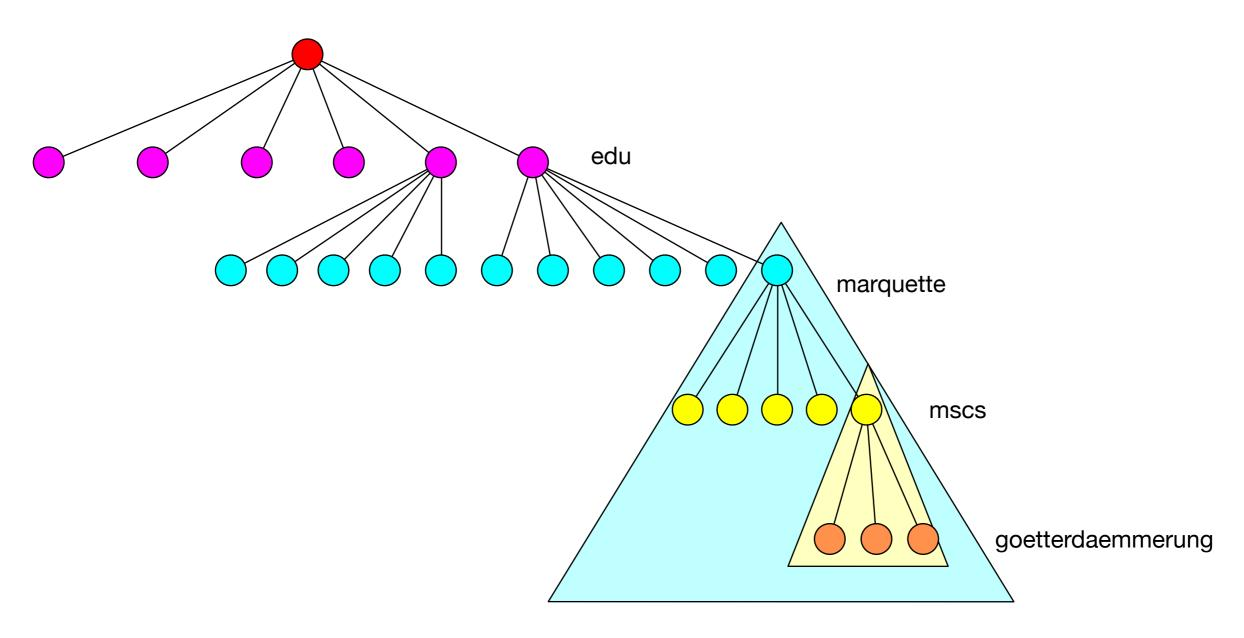
- Domain Name Service
  - Binds human readable names to internet addresses
    - Marquette University <—> 134.48.29.23
- History:
  - Before DNS:
    - /etc/hosts on Linux
    - C:\Windows\System32\drivers\etc\hosts
  - Changes were submitted to Network Information Center (SRI) via email

- /hosts fell apart:
  - Single entity could not handle the load
  - Names were difficult:
    - USF stands for: University of Southern Florida, University of San Francisco
- 1983: DNS was born

- Domain Name System
  - Hierarchical, domain-based naming scheme
  - Distributed database system
  - Maps host names to IP numbers



Domain	Intended use	Start date	Restricted?
com	Commercial	1985	No
edu	Educational institutions	1985	Yes
gov	Government	1985	Yes
int	International orgs	1988	Yes
mil	Military	1985	Yes
net	Network providers	1985	No
org	Non-profit organizations	1985	No
aero	Air transport	2001	Yes
biz	Businesses	2001	No
соор	Cooperatives	2001	Yes
info	Informational	2002	No
museum	Museums	2002	Yes
name	People	2002	No
pro	Professionals	2002	Yes
cat	Catalan	2005	Yes
jobs	Employment	2005	Yes
mobi	Mobile devices	2005	Yes
tel	Contact details	2005	Yes
travel	Travel industry	2005	Yes
xxx	Sex industry	2010	No



goetterdaemmerung.mscs.marquette.edu

- Tree is divided into zones
  - Each zone has an administrator
  - Responsible for that domain lies with the administrator
- E.g.: .com
  - Administered by the US Department of Defense
  - Today operated by Verisign
    - Verisign registrations in .com are processed via registrars accredited by ICANN
- E.g.: .edu
  - Administered by the US Department, but now sub-contracted to educause

#### Fun Fact

- The 92nd oldest entry in .edu is mu.edu for Marquette University
- But beaten by several month by Georgetown University

- Functions of each DNS server:
  - Authority over a portion of the hierarchy
    - No need to store all DNS names
  - Store all the records for hosts/domains in its zone
  - May be replicated for robustness
  - Know the addresses of the root servers
    - Resolve queries for unknown names
      - Root servers know about all TLDs
  - The buck stops at the root servers

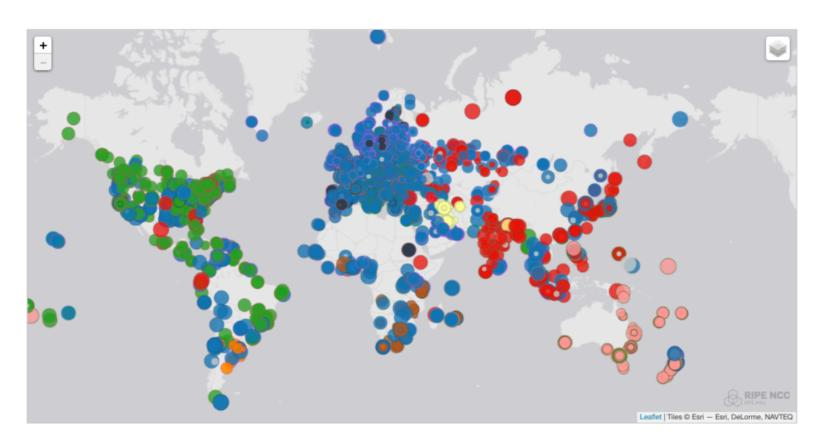
- Responsible for "root" zone
  - Approx. 13 root name servers worldwide
  - Same name and IP address, but all distributed
  - Currently {a-m}.root-servers.net
  - Local name servers contact root servers when they cannot resolve a name

a.root-servers.net	198.41.0.4, 2001:503:ba3e::2:30	Verisign, Inc.
b.root-servers.net	199.9.14.201, 2001:500:200::b	University of Southern California, Information Sciences Institute
c.root-servers.net	192.33.4.12, 2001:500:2::c	Cogent Communications
d.root-servers.net	199.7.91.13, 2001:500:2d::d	University of Maryland
e.root-servers.net	192.203.230.10, 2001:500:a8::e	NASA (Ames Research Center)
f.root-servers.net	192.5.5.241, 2001:500:2f::f	Internet Systems Consortium, Inc.
g.root-servers.net	192.112.36.4, 2001:500:12::d0d	US Department of Defense (NIC)
h.root-servers.net	198.97.190.53, 2001:500:1::53	US Army (Research Lab)
i.root-servers.net	192.36.148.17, 2001:7fe::53	Netnod
j.root-servers.net	192.58.128.30, 2001:503:c27::2:30	Verisign, Inc.
k.root-servers.net	193.0.14.129, 2001:7fd::1	RIPE NCC
I.root-servers.net	199.7.83.42, 2001:500:9f::42	ICANN
m.root-servers.net	202.12.27.33, 2001:dc3::35	WIDE Project

 Information on each root name server is available at x.root-servers.org

- A query to a root-server is an any-cast
  - Any-cast is implemented by the BGP
  - RFC 4892 (June 2007) allows identifying the location of the root server

 Example: k-root server run by RIPE NCC visible from around the world



k-root server seen from different places:

Blue: European k-roots (Amsterdam, London, Stockholm)

Green: North America, Orange: South America,

Brown: Africa, Red: South Asia, Pink: Australia and Oceania

- Each k-node announces prefixes from 193.0.14.0/23 in AS25152
  - Authoritative DNS announce 193.0.9.0/24 and 2001:67c:e0::/48 from AS 197000
  - Every-one can apply to run an instance



### Top Level Domain Servers

- Top-level domain servers (TLD)
  - Responsible for maintaining records mapping IP addresses
    - Limited to top-level domains
      - Country domains: uk, fr, us, ca, ...
      - .com, .org, .net, .edu, ...
        - As seen: educause for .edu, Verisign for .com,

#### **Authoritative DNS Servers**

- Authoritative DNS Servers
  - Organizations own DNS server
    - Provides authoritative hostname to IP mapping
      - for organization's named host
    - Maintained by organization or Internet service provider

#### Local DNS Server

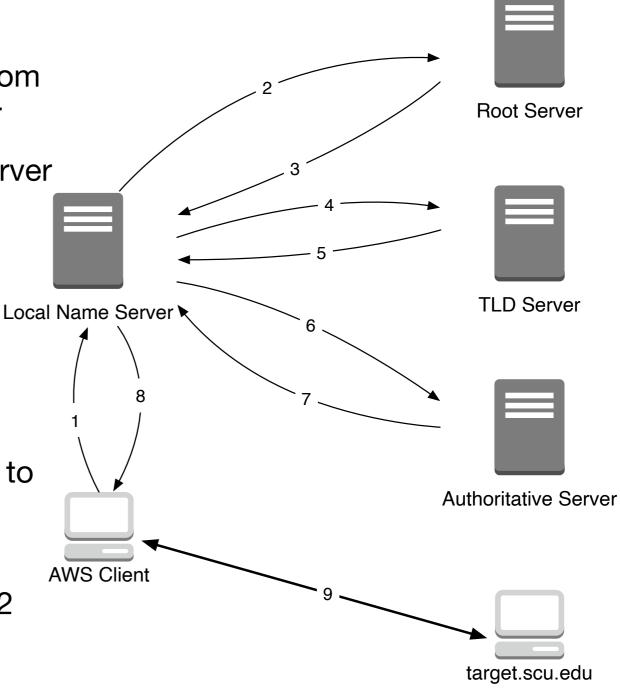
- When a host makes a DNS query
  - Query is sent to its local DNS server
  - Set-up e.g. with DHCP
- Local DNS server has:
  - Local cache of recent translation pairs
    - Might be out of date
  - Acts as proxy: forwards into the hierarchy

#### **DNS Name Resolution**

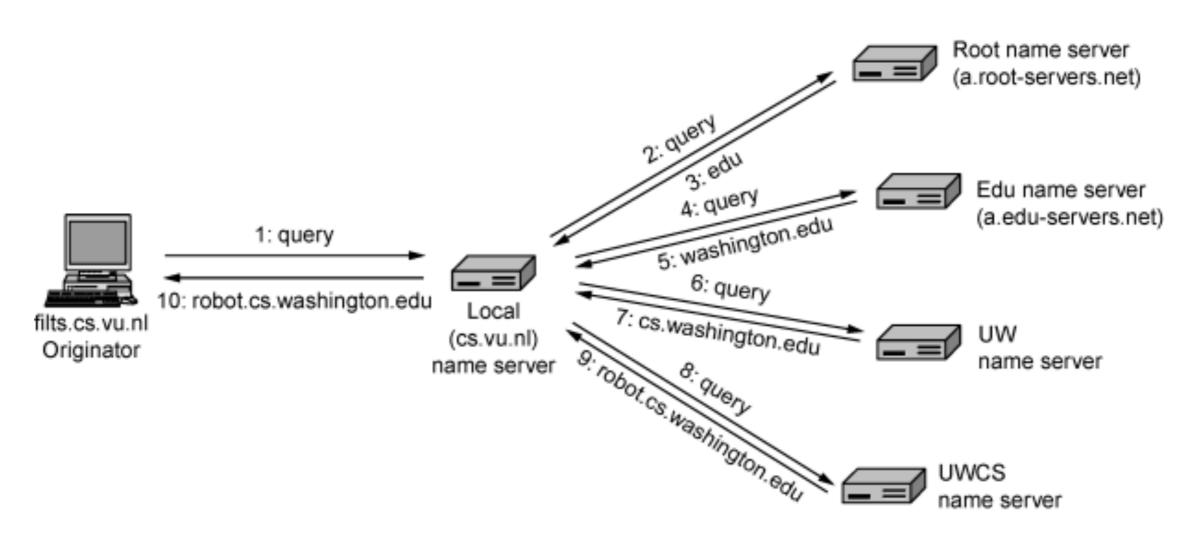
- DNS lookups
  - Single name server is not possible
  - Use local information
  - Requests go always to the local name server
  - Local name server then resolves using root-server and subordinate servers

#### **DNS Name Resolution**

- Client contacts local DNS server
- 2. Local DNS server serves IP address from cache, otherwise: contacts root server
- 3. Root server returns address of TLD server
- 4. Local DNS server asks TLD server
- 5. TLD server returns address of Authoritative Server
- Local DNS server asks Authoritative Server
- 7. Authoritative Server sends IP of target to Local DNS server
- 8. Local DNS server informs client of IP address (and caches result for up to 72 hours)
- 9. Client now connects to target

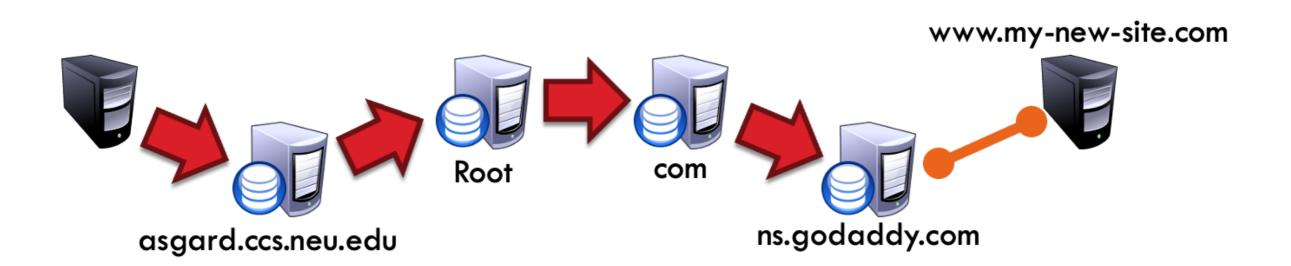


## DNS: Record Lookup



Example of a resolver looking up a remote name in 10 steps.

- New Domain Name:
  - Needs to propagate through the various caches



# DNS: Domain Resource Records

- Every domain has resource records associated with it
  - Domain\_name, Time\_to\_live, Class, Type, Value

Туре	Meaning	Value
SOA	Start of authority	Parameters for this zone
А	IPv4 address of a host	32-Bit integer
AAAA	IPv6 address of a host	128-Bit integer
MX	Mail exchange	Priority, domain willing to accept email
NS	Name server	Name of a server for this domain
CNAME	Canonical name	Domain name
PTR	Pointer	Alias for an IP address
SPF	Sender policy framework	Text encoding of mail sending policy
SRV	Service	Host that provides it
TXT	Text	Descriptive ASCII text

## DNS: Dig Example

- Can use dig to obtain DNS information
  - Example: dig marquette.edu MX
    - DNS query for marquette email server
  - Answer:

```
;; ANSWER SECTION: marquette-edu.mail.protection.outlook.com.
```

; Authoritati	ve data for o	s.vu.nl		
cs.vu.nl.	86400	IN	SOA	star boss (9527,7200,7200,241920,86400)
cs.vu.nl.	86400	IN	MX	1 zephyr
cs.vu.nl.	86400	IN	MX	2 top
cs.vu.nl.	86400	IN	NS	star
star	86400	IN	Α	130.37.56.205
zephyr	86400	IN	A	130.37.20.10
top	86400	IN	A	130.37.20.11
www	86400	IN	CNAME	star.cs.vu.nl
ftp	86400	IN	CNAME	zephyr.cs.vu.nl
flits	86400	IN	Α	130.37.16.112
flits	86400	IN	A	192.31.231.165
flits	86400	IN	MX	1 flits
flits	86400	IN	MX	2 zephyr
flits	86400	IN	MX	3 top
rowboat		IN	Α	130.37.56.201
TOWDOUT		IN	MX	1 rowboat
		IN	MX	2 zephyr
little-sister		IN	Α	130.37.62.23
laserjet		IN	Α	192.31.231.216

- Distributed Denial of Service Attack on DNS servers
  - Attacker sends spoofed queries to third-party open resolvers
    - Queries result in very large results
    - Sent to the victim

- Cache Poisoining
  - DNS grabs all (almost all, some) responses and puts into cache
  - Just send false DNS responses to where a DNS server can pick them up

This one is pretty much shut down, BUT

- Cache Poisoning
  - Attacker queries a recursive name server for IP address of a malicious site
  - Recursive name server queries malicious DNS resolver
  - Malicious resolver provides requested rogue IP address
    - and also maps the rogue IP address to additional legitimate sites (us.bank.com)
  - Any user querying for the IP address of the legitimate site gets the rogue IP address

- Use open port 53 (DNS queries)
  - for TCP SYN Floods
  - for DNS tunneling (covert communication channel)

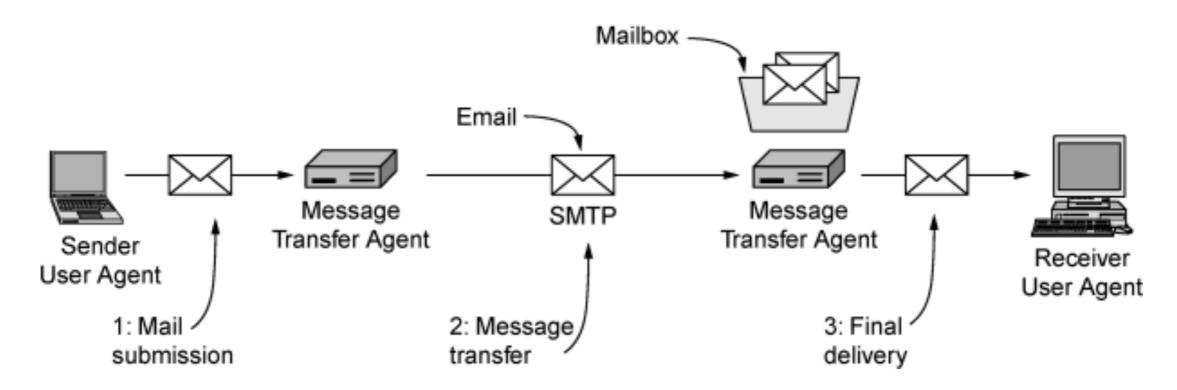
- DNS hijacking
  - Modifies DNS record setting (e.g. at the domain registrar) to point to a rogue DNS server or domain

- NXDOMAIN attack
  - Attacker floods DNS server with queries to a nonexistent domain / domain name
  - Fills up cache with NXDOMAIN results

#### DNSSEC

- DNSSEC provides
  - message origin authentication
  - message integrity
- DNSSEC does not provide confidentiality
  - DNS traffic can be intercepted to find out where you are going.

Email uses User and Message Transfer Agents



Architecture of the email system.

- Message transfer agents
  - Usually use Simple Mail Transfer Protocol
    - RFC 821, 5321

- Envelope
  - Information necessary to transport the message
  - Message, consisting of
    - Header
    - Body

144¢

Header

Body

Mr. Daniel Dumkopf 18 Willow Lane White Plains, NY 10604

> United Gizmo 180 Main St Boston, MA 02120

Sept. 1, 2010

Subject: Invoice 1081

Dear Mr. Dumkopf, Our computer records show that you still have not paid the above invoice of \$0.00. Please send us a check for \$0.00 promptly.

> Yours truly United Gizmo

Name: Mr. Daniel Dumkopf
Street: 18 Willow Lane
City: White Plains
State: NY
Zip code: 10604

Zip code: 10604 Priority: Urgent Encryption: None

From: United Gizmo Address: 180 Main St. Location: Boston, MA 02120

Date: Sept. 1, 2010 Subject: Invoice 1081

Dear Mr. Dumkopf, Our computer records show that you still have not paid the above invoice of \$0.00. Please send us a check for \$0.00 promptly.

> Yours truly United Gizmo

Envelope

Message

Header	Meaning
To:	Email address(es) of primary recipient(s)
Cc:	Email address(es) of secondary recipient(s)
Bcc:	Email address(es) for blind carbon copies
From:	Person or people who created the message
Sender:	Email address of the actual sender
Received:	Line added by each transfer agent along the route
Return-Path:	Can be used to identify a path back to the sender

RFC 5322 header fields related to message transport.

# E-Mail

Header	Meaning	
Date:	The date and time the message was sent	
Reply-To:	Email address to which replies should be sent	
Message-Id:	Unique number for referencing this message later	
In-Reply-To:	Message-Id of the message to which this is a reply	
References:	Other relevant Message-Ids	
Keywords:	User-chosen keywords	
Subject:	Short summary of the message for the one-line display	

Some fields used in the RFC 5322 message header.

## E-Mail

- Multipurpose Internet Mail Extensions
  - Add additional structure and encoding rules for non-ASCII messages

Header	Meaning	
MIME-Version:	Identifies the MIME version	
Content-Description:	Human-readable string telling what is in the	
Content-Id:	Unique identifier	
Content-Transfer-Encoding:	How the body is wrapped for transmission	
Content-Type:	Type and format of the content	

# E-Mail

Type	Example subtypes	Description
text	plain, html, xml, css	Text in various formats
image	gif, jpeg, tiff	Pictures
audio	basic, mpeg, mp4	Sounds
video	mpeg, mp4, quicktime	Movies
model	vrml	3D model
application	octet-stream, pdf, javascript, zip	Data produced by applications
message	http, rfc822	Encapsulated message
multipart	mixed, alternative, parallel, digest	Combination of multiple types

MIME content types and example subtypes.

#### E-Mail: SMTP

- How to submit email
  - Insecure SMTP server

```
telnet server8.engr.scu.edu 25
220 server8.engr.scu.edu ESMTP Sendmail 8.12.10/8.12.10; Tue, 23 Dec 2003 16:32:
07 -0800 (PST)
helo 129.210.16.8
250 server8.engr.scu.edu Hello dhcp-19-198.engr.scu.edu [129.210.19.198], pleased to meet you mail from: jholliday@engr.scu.edu
250 2.1.0 jholliday@engr.scu.edu... Sender ok rcpt to: tschwarz
250 2.1.5 tschwarz... Recipient ok data
354 Enter mail, end with "." on a line by itself
This is a spoofed message.
.
250 2.0.0 hB00W76P002752 Message accepted for delivery quit
221 2.0.0 server8.engr.scu.edu closing connection
```

## E-Mail: SMTP

From jholliday@engr.scu.edu Tue Dec 23 16:44:55 2003 Return-Path: <jholliday@engr.scu.edu> Received: from server8.engr.scu.edu (root@server8.engr.scu.edu [129.210.16.8]) by server4.engr.scu.edu (8.12.10/8.12.10) with ESMTP id hBO0itpv008140 for <tschwarz@engr.scu.edu>; Tue, 23 Dec 2003 16:44:55 -0800 From: JoAnne Holliday <jholliday@engr.scu.edu> Received: from 129.210.16.8 (dhcp-19-198.engr.scu.edu [129.210.19.198]) by server8.engr.scu.edu (8.12.10/8.12.10) with SMTP id hBO0W76P002752 for tschwarz; Tue, 23 Dec 2003 16:41:55 -0800 (PST) Date: Tue, 23 Dec 2003 16:32:07 -0800 (PST) Message-Id: <200312240041.hBO0W76P002752@server8.engr.scu.edu> X-Spam-Checker-Version: SpamAssassin 2.60-rc3 (1.202-2003-08-29-exp) on server4.engr.scu.edu X-Spam-Level: X-Spam-Status: No, hits=0.0 required=5.0 tests=none autolearn=ham version=2.60-r **c**3

This is a spoofed message.

# **Email Computer Forensics**

Oo You Do Any of These Embarrassing Things?

i Flag for follow up.



tschwarz@calprov.org



To: tschwarz@calprov.org

I am sorry to inform you but your device was hacked.

That's what happened. I have used a Zero Click vulnerability with a special code to hack your device through a website.

A complicated software that requires precise skills that I posess.

This exploit works in a chain with a specially crafted unique code and such type of an attack goes undetected.

You only had to visit a website to be infected, and unfortunately for you it's that simple for me.

You were not targeted, but just became one of the many unlucky people who got hacked through that webpage.

All of this happened in August. So I've had enough time to collect the information.

I think you already know what is going to happen next.

For a couple of month my software was quietly collecting information about your habits, websites you visit, websearches, texts you send.

There is more to it, but I have listed just a few reasons for you to understand how serious this is.

# **Email Computer Forensics**

- Headers are added on the top
  - So we read them bottom to top
  - Very early on we might find some clues

```
(2603:10b6:802:21::18) with Microsoft SMTP Server (version=TLS1_2, cipher=TLS_ECDHE_RSA_WITH_AES_256_GCM_SHA384) id 15.20.4669.11 via Frontend Transport; Fri, 12 Nov 2021 10:55:33 +0000

Authentication-Results-Original: spf=fail (sender IP is 46.96.183.131) smtp.mailfrom=calprov.org; calprov.org; dkim=none (message not signed) header.d=none; calprov.org; dmarc=permerror action=none header.from=calprov.org;

Received-SPF: Fail (protection.outlook.com: domain of calprov.org does not designate 46.96.183.131 as permitted sender) receiver=protection.outlook.com; client-ip=46.96.183.131; helo=[46.96.183.131];
```

# **Email Computer Forensics**

- We occasionally can glance some data
  - Though low-level bandits are more likely to use web-based emails
  - And high-level bandits use a botnet

```
whois 46.96.183.131
```

role: Limited Liability Company "lifecell" NCC

org: ORG-LLC4-RIPE

remarks: LLC "lifecell" - ADMINISTRATIVE/TECHNICAL CONTACT

address: 11a, Solomyanska str, Kyiv, Ukraine, 03110

nic-hdl: LFC-RIPE

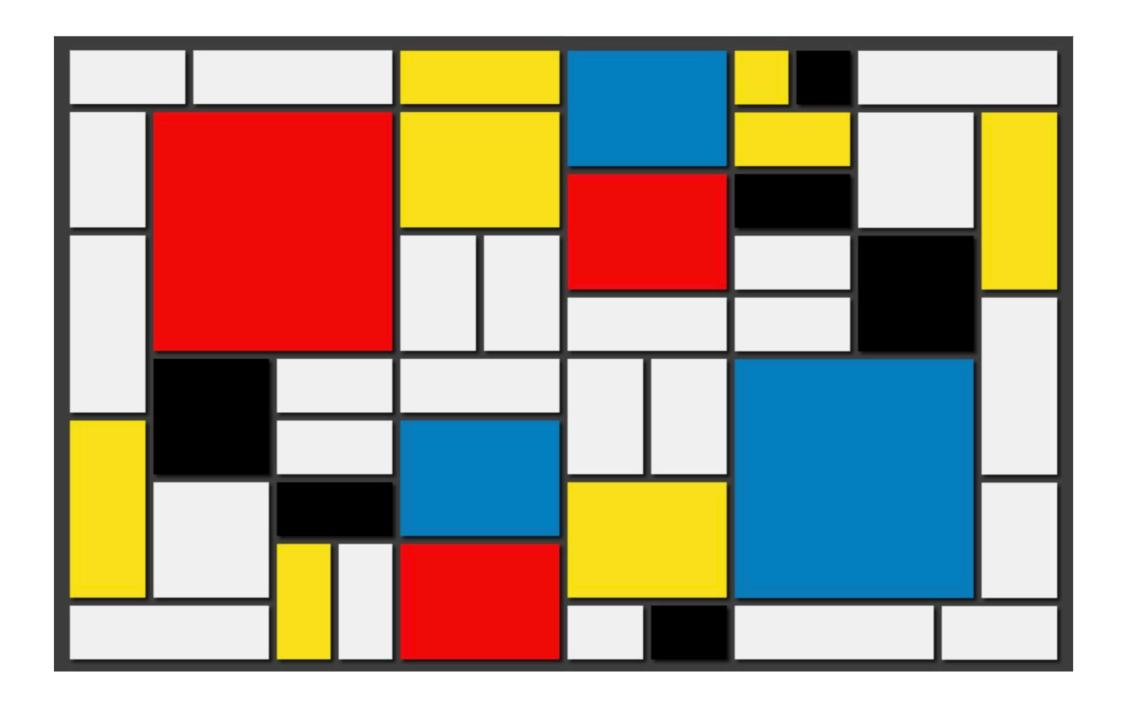
abuse-mailbox: ripe@lifecell.com.ua

mnt-by: LIFECELL-MNT

created: 2016-09-27T13:07:53Z last-modified: 2021-06-23T12:06:11Z

source: RIPE # Filtered

admin-c: VOYT-RIPE admin-c: 001595-RIPE tech-c: VOYT-RIPE tech-c: 001595-RIPE



ASN

- Standardized in 1984
  - by International Telegraph and Telephone Consultative Committee,
  - now called ITU-T,International Telecommunication
     Union Telecommunication Standardization Sector)
- X.409 Recommendation
- Adopted by ISO

- Used to define data send over networks
- Standard that defines compound data structures
  - Basic Components:
    - integers, booleans, character strings, bit strings, ...
  - Compound
    - structures, lists, choice, ...

- Basic Encoding Rules
  - Takes an ASN.1 data type and turns it into a sequence of bits
  - Uses Tag-Length-Value encoding

• Example: C++ structure

```
struct GetRequest {
   int headerOnly; // flag: do we only want headers?
   int lock; // flag: should we checkout the object?
   string url; // the url to fetch
   AcceptTypes* acceptTypes;
   // Optional list of accept types that only apply
   // to this request
};
```

• Example: C++ structure

```
struct AcceptTypes {
    List<bitset>* standardTypes;
    // list of bitmaps indicating which
    // preference order for standard types
    List<string>* otherTypes;
    // nonstandard types in preference order
};
```

#### Example: ASN.1

```
GetRequest ::= [APPLICATION 0] IMPLICIT SEQUENCE {
   headerOnly BOOLEAN,
   lock BOOLEAN,
   acceptTypes AcceptTypes OPTIONAL
   url OCTET STRING,
}

AcceptTypes ::= [APPLICATION 1] IMPLICIT SEQUENCE {
   standardTypes [0] IMPLICIT SEQUENCE OF BIT STRING
   {html(0),plain-text(1),gif(2), jpeg(3)} OPTIONAL,
   otherTypes [1] IMPLICIT SEQUENCE OF OCTET STRING OPTIONAL
}
```

Example Data in ASN.1

- BER:
  - Tags: single byte
    - Leading two bits determine class
      - Official ISO, Application-wide, Private, or only for this structure
    - Third bit: simple or compound
    - Remaining five bits
      - Tag number
      - If all ones: next byte contains a larger tag number

- BER
  - Definite Length
    - Up to 127: a byte starting with 0-bit
    - ≥128: a byte starting with 1-bit followed by as many bytes as indicated by the all but first bit
  - Indefinite Length
    - Zero byte, followed by length followed by two zero bytes


```
0x60 -- [0110 0000], [APPLICATION 0, Compound] - GetRequest
0x80 -- [1000|0000], Indefinite length
0x01 -- [0000|0001], [BOOLEAN] GetRequest.headerOnly
0x01 -- [0000|0001], length 1
0x01 -- [0000|0001], value TRUE
0x01 - [0000|0001], [BOOLEAN] GetRequest.lock
0x01 -- [0000|0001], length 1
0x00 -- [0000|0000] value FALSE
0x61 -- [0110 0001], [APPLICATION 1, Compound] - GetRequest.types
0x80 -- indefinite length
0xa0 -- [1010|0000], [CONTEXT 0, Compound] types.standardTypes
0x80 -- indefinite length
0x03 -- [0000|0011] [BIT STRING]
0x02 -- length 2
0x04 -- Four bits unused
0x80 -- [1000|0000] \{html\}
0x03 -- [0000|0011] [BIT STRING]
0x02 -- length 2
0x04 -- Four bits unused
0x40 -- [0100|0000] \{plain-text\}
0x00
0x00 -- End of list of standard Types
0x00
0x00 -- End of Accept Types
0x04 -- [0000|0100], [OCTET STRING] GetRequest.url
0x16 -- [0001|1011], length 27
[/cv/tschwarz/mscsnet.mu.edu] -- value
0x00
0x00 -- End of get request
```

- PER
  - Tags only generated when needed to preserve ambiguity
  - Information not necessarily aligned with byte boundaries
  - Much more compact

#### PER Example

```
[1] -- flag bit indicates acceptTypes is present
[1] -- boolean, header only, TRUE
[0] -- boolean, lock, FALSE
[1] -- flag bit, indicates standardTypes is present
[0] -- flag bit, indicates otherTypes is absent
[000] -- pad bits to make length octet aligned
[00000010] -- length of 2, -- 2 standardType bit strings to for [1000] -- the first bit string, html is set
[0100] -- the second bit string, plain-text is set
[00011010] -- length 27; url is 22 octets long
/cv/tschwarz/mscsnet.mu.edu -- value of url
```

- Simple Data Types:
  - Integer32
  - Unsigned32
  - Octet String
  - Object Identifier



- Java Script Object Notation
  - Completely language independent
  - Based on Javascript object syntax
- Similar to XML
  - Plain text
  - Human readable and self explaining
  - Hierarchical
- But
  - Allows data types (XML: strings only)
  - No namespaces, no validation

- JSON:
  - Unordered: Comma separated list of key-value pairs enclosed in braces { }

```
var facultyData = {
   "MU ID": 123454321,
   "name": "Thomas Johannes Emil Schwarz, SJ",
   "department": "Computer Science",
   "degree": "Dr rer nat, Math"
};
```

- Ordered:
  - Embraced by brackets: [ ]

- Data is sent as a string
  - Usually UTF-8 encoded for maximum compatibility
- AJAX (Asynchronous JavaScript And XML) applications now use more JSON than XML
- Most languages appropriate for building web sites (Python, PHP, Javascript) interact with JSON



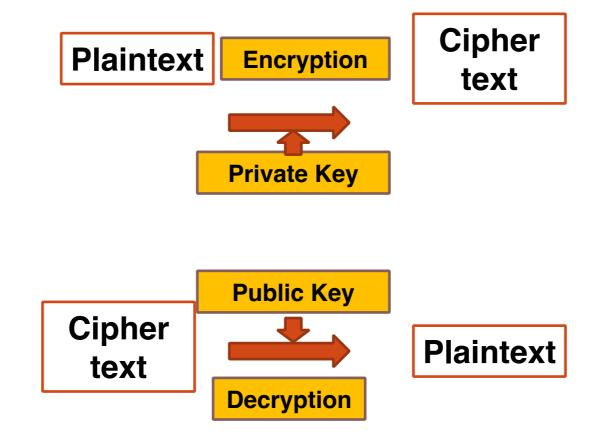
# **Authentication Primer**

Thomas Schwarz, SJ

- Traditional cryptography uses a shared secret
  - Silly Example: Caesar Cipher
    - Take a message
      - Shift all characters circularly by a shift value
        - E.g. shift of 13:
          - A -> N, B -> O, C -> P, ..., M -> Z, N -> A, Y -> L, Z -> M
        - 'VENIVIDIVICI' -> 'IRAVIVQVIVPV'
    - Secret is the shift value

 Given the shift value, we can now decode by shifting back

 Asymmetric cryptography uses <u>different keys</u> for encryption and decryption



This is counter-intuitive, so we do the mathematics

- RSA algorithm:
  - Choose a very large number n = pq, which is the product of two very large prime numbers
  - Find (with number theory from p and q) two numbers  $e,d \in \{2,\ldots,n-1\}$  such that always  $\left(x^e\right)^d = x \pmod n$ 
    - Without knowing the decomposition n=pq it is computationally impossible to calculate d from e and n

- RSA algorithm for authentication:
  - Make d the private key, but publish (e, n)
  - Convert a message into a (series of) number(s) between 0 and n.
  - Take the d-th power of the message
  - Publish the message and the d-th power of the message
  - ullet I can now verify that the combined message comes from someone who knows d

- In reality:
  - Calculating large exponents takes time
    - Even though you can do so smartly

• E.g. 
$$2^{100} = 2^{64} \times 2^{32} \times 2^4$$

- And calculate  $2^2 = 4$ ,  $2^4 = 4^2 = 16$ ,  $2^8 = 16^2 = 256$ ,  $2^{16} = 256^2 = 65536$
- with costs  $O(\log(e))$

- In reality:
  - Use a "cryptographically secure" hash function h
  - Sign message m by providing
    - $(m , h(m)^d \pmod{n})$
  - To authenticate, I decipher  $\left(h(m)^d\right)^e$ , which should be h(m) and recalculate the hash myself
  - If everything works out, I have authenticated

# Authentication Infrastructure

- In order to trust that a given "certificate" (n, e) comes from the correct party
- Use a Public Key Infrastructure : PKI

# Public Key Infrastructure



#### Certificates

- Certificates link entity's name to its public key
- Are signed by a certifying authority

Alice has public key 1450293485797 signed Carol

Alice is the *subject*Carol is the *issuer*If Bob uses the certificate, he becomes the *verifier* 

#### Certificates

- Need to specify algorithms used
- Add validity dates

#### X.509

X.509 Version Number

Serial Number

Signature Algorithm Identifier

Issuer (X.500 Name)

Validity Period (Start – Expiration dates / times)

Subject (X.500 Name)

Subject Public Key Information: Algorithm Identifier,

Public Key Value

Issuer Unique Identifier

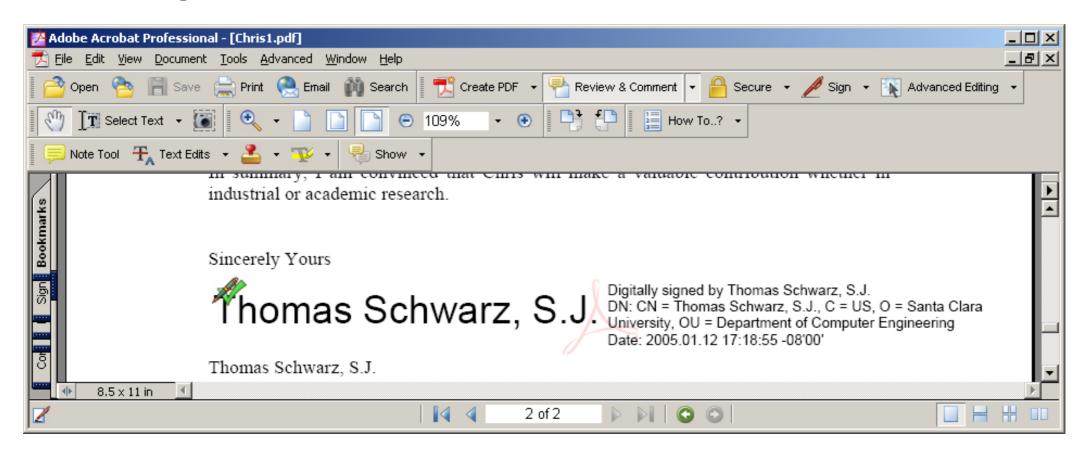
**CA Digital Signature** 

#### Certificates

- Naming is a security concern
  - Example: "Microsoft Corporation" vs "Microsoft Corporation"
    - Look the same, but are different unicode strings (the second one uses the Hungarian letter o)
  - How many "Bill Smith" are there?

#### Names

- X 500 names
  - Common name, country, organization, organizational unit



#### X.509 Certificates

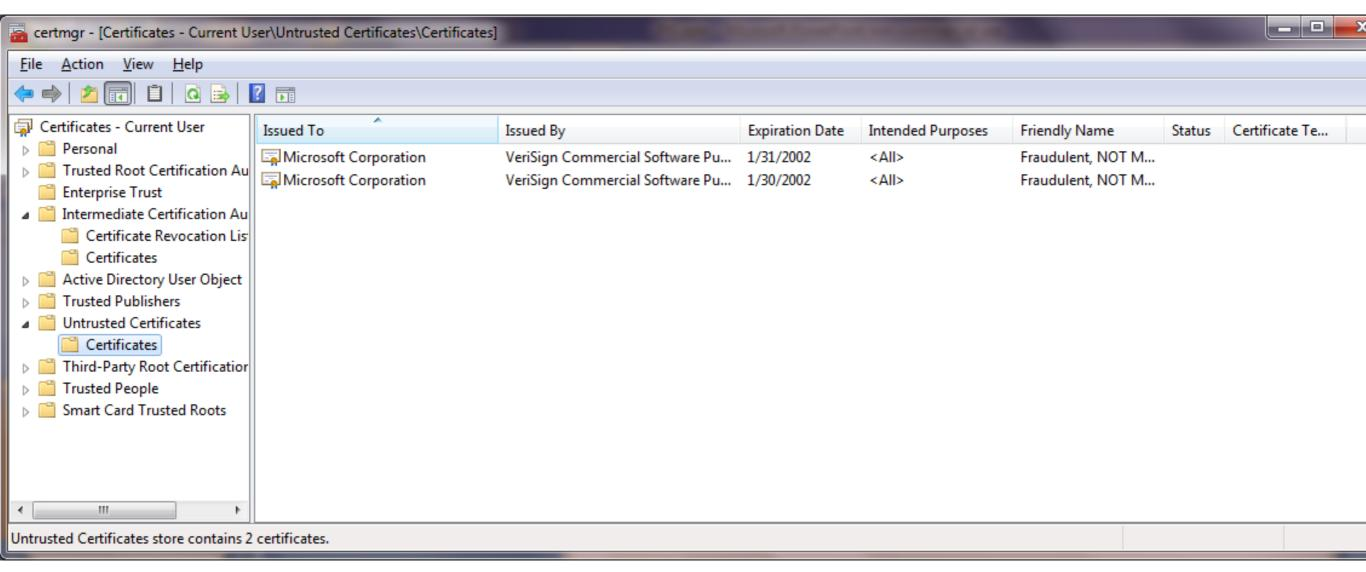
- Uses X.500 identifiers for used algorithms
  - Issuer signature
  - Public key certified
- Algorithms are registered and numbered in the Abstract Syntax Notation 1

#### X.509 Certificate

- VERSION 2 or 3
- SERIALNUMBER identifies uniquely certificates of issuer
- SIGNATURE Method used for signing
- VALIDITY start and end time of validity
- SUBJECT
- SUBJECTPUBLICKEYINFO
- ISSUERUNIQUEIDENTIFIER
- ALGORITHMIDENTIFIER
- ENCRYPTED

#### Value of Certificates

- Value of certificate depends on the diligence of the issuer in verification of the identity of the subject
  - Verisign once issued a certificate for Microsoft on a stolen credit card
    - Claimed to have changed procedures so that it could never happen again
    - But would not say how for security reasons



#### Value of Certificate

- Need public / private key pairs and hence certificates for each use of asymmetric cryptography
  - One for signing
  - One for each authentication protocol
  - One for confidentiality

#### X.509 Extensions

- Version 3 allows extensions
  - Standard extensions
    - Key information
    - Policy information
    - Subject and issuer attributes
    - Restrictions on certificate path
    - Extensions for certificate revocation

#### PKIX

- Another standard from IETF 1994
  - Has extensions
    - AuthorityKeyIdentifier
    - SubjectKeyIdentifier
    - KeyUsage
    - PrivateKeyUsagePeriod
    - CertificatePolicies
    - PolicyMappings
    - SubjectAltName

#### Other standards

- PBP
- WAP WTL replaces ASN.1 names with simpler ones
- DNSSEC certificates for DNS
- SPKI (Simple PKI) RFC 2693

#### Revocation

- Certificates need to be revoked because of
  - Issuer mistakes
  - Loss of private keys

#### Revocation

- Certificate Revocation Lists (CRL)
  - Basic Idea: publish a list of revoked certificates periodically
  - Certificates are identified by serial number and issuer
  - Security problems:
    - Confidentiality:
      - Publish only serial number and hash of contents
    - Adversary can publish old CRL
      - Always publish a CRL at a given time
      - Sign CRL

#### Revocation

- Need to save space:
  - Delta CRL
    - Publish difference between previous and current CRL
  - Include first valid serial number
    - Allows to revoke old certificates en masse

# Implementation of Revocation

- On-Line Revocation Service (OLRS)
  - Server that responds whether a certificate is valid
- Black List versus White List
  - Black List of revoked certificates
  - White List of valid certificates
  - Both prevent falsifying a certificate with a used serial number

- Certificate chains
  - Verifier needs to know public key of issuer
  - Might need a certificate for issuer
  - Gives raise to chains of certificates

- Who can become an issuer?
  - Anarchy (PGP)
    - Everybody can sign certificates
    - Verifiers have a database of certificates
    - Verifier assigns trust to certificates
      - Usually multiple chains for the same subject
        - public key pair

- Monopoly
  - Only one entity (certifying authority) in the universe
  - Its public key is embedded in all software and hardware products
- Who should this entity be?

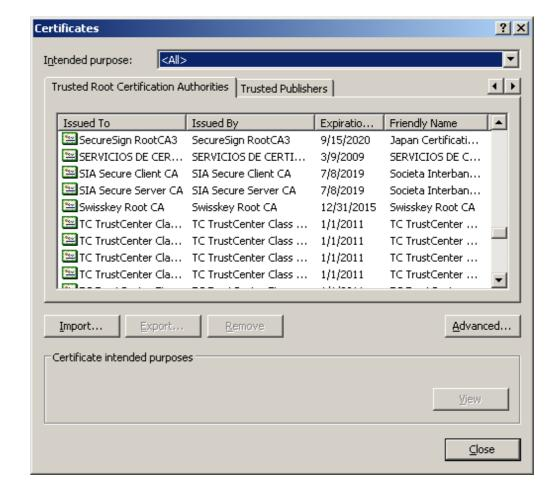
- Monopoly with Registration Authorities (RA)
  - Sole CA allows RA
    - RA authenticate the identity of a subject, create keys, and guarantee the link between subject and key
  - All certificates are from the same CA

- Monopoly with delegated CA
  - Root CA authenticates other CAs
  - CAs sign their own certificates

- Oligopoly
  - There are several trusted CAs

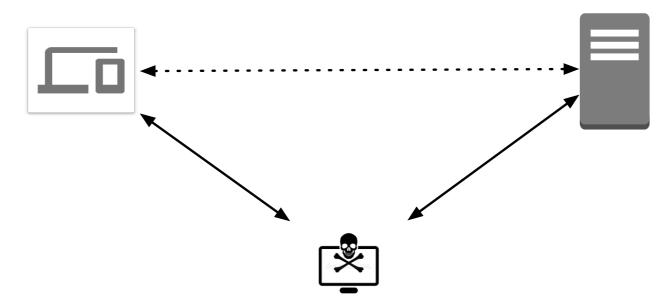
Software / OS manufacturer decide which CAs

are trusted



- Domain CAs
  - Certificates for users in a certain domain
    - Each CA administers its own domain
    - Possible to allow cross-site certification
    - PKIX allows to restrict certificates to certain domains

- End-to-end secure protocol for web
  - Designed to be secure against network attackers
    - Including Man-in-the-Middle attack:



• Traffic is directed through the adversary's machine

- Provides
  - encryption
  - authentication of server
  - integrity checking

- HTTPS goals:
  - Identify secure connections
    - Uses SSL/TLS (see next class)
  - Lock icon identifies pages secure against <u>network attacks</u>
    - Browser manufacturers have significantly improved user interface design and semantics
- HTTPS guarantees:
  - The origin of the page is what it is in the address bar
  - Contents of the page have not been modified by a network attacker

- Mechanism relies on asymmetric cryptography
  - Guarantees that public key of web-site is owned by the web-site
  - Browsers install root certificate authorities (CAs)
    - Or defer to the OS (e.g. on Mac)
    - CAs are usually in the hundreds
    - A public key for any website is accepted if it is certified by one of these CAs

- Extended validation certificates:
  - Certificate request must be approved by a human lawyer at the certificate authority

- Certificate revocation:
  - Private key corresponding to the certified public key has been compromised
  - User stopped paying his certification fee to the CA and the CA no longer wishes to certify him
  - CA's certificate has been compromised!

# Security in the Networking Stack

- Higher layers do not have appropriate security functions
  - IPSEC is below TCP
  - Can only authenticate IP-addresses, but not users
    - as the application would like

### General Security Concerns

- Session highjacking:
  - Authentication is done at the beginning of a session
  - Adversary can attack session maintenance mechanism such as a token (a cookie)
    - Steal (intercept) cookie of a valid session
    - Use cookie to give commands

### General Security Concerns

- Session keys
  - Cryptanalysis might reveal a key if there are many interchanges
    - Therefore: use keys sparingly
  - Therefore: have both parties agree on a key for only a single session

This also protects against replays of previous messages

## General Security Concerns

- Session keys need to be unpredictable
  - Goldberg & Wagner found that an early SSL implementation used machine state to generate random session key
    - Component of machine states are highly correlated
  - Goldberg & Wagner managed to reduce the space of session keys to something manageable

- Generation of session keys
  - Random number generation is difficult
    - Only now do we have hardware random number generation
  - Software technologies have become much better
  - Normal protocols:
  - Have both sides contribute to key generation
    - Session keys as random as the best of the two

- Packet numbering
  - To prevent reorder and replay attacks
    - Have all packages be numbered
  - Even if this means that packages have two serial numbers
    - E.g. One for SSL, one for TCP

- Perfect forward security
  - Prevent after-after-the-fact breaches of confidentiality
    - Use random session keys and throw them away afterwards
  - A sniffer can record an encrypted conversation
  - During the conversation, the two parties and possibly the sniffer has the key information
  - After the conversation, no-one has the key

- Escrow foliage
  - In many jurisdictions, keys used for encryption need to be put in escrow
  - With session keys, the state agency can no longer use an escrowed key to reconstruct session keys
  - Therefore, can only intercept communication after the escrowed key was obtained

- Protection against denial of service attacks
  - DoS attacks are easy if the attacker has less work to do than the victim
    - E.g. Victim deciphers random packages or victim creates and serves information for random requests

- Protection against denial of service attacks
  - Photoris cookies
  - When server Bob receives a request from address S
  - Bob calculates a cookie from S
  - Only accepts requests from S with the cookie
    - Key: Fast to calculate and verify cookie
  - Can throttle initial requests without introducing state

- Protection against denial of service attacks
  - Puzzles:
  - When Alice requests service from Bob
  - Bob gives her a puzzle to solve
  - Alice only receives service after she solved the puzzle
  - Bob is much faster at creating puzzles and checking solutions than is Alice at solving them
  - But Alice can do so fast enough to not make it visible to her human user



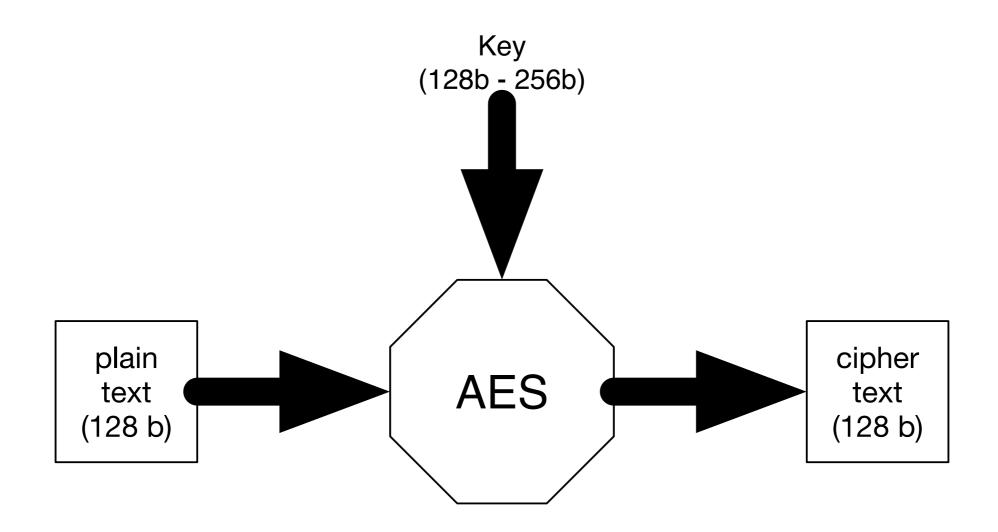
V. Rijmen



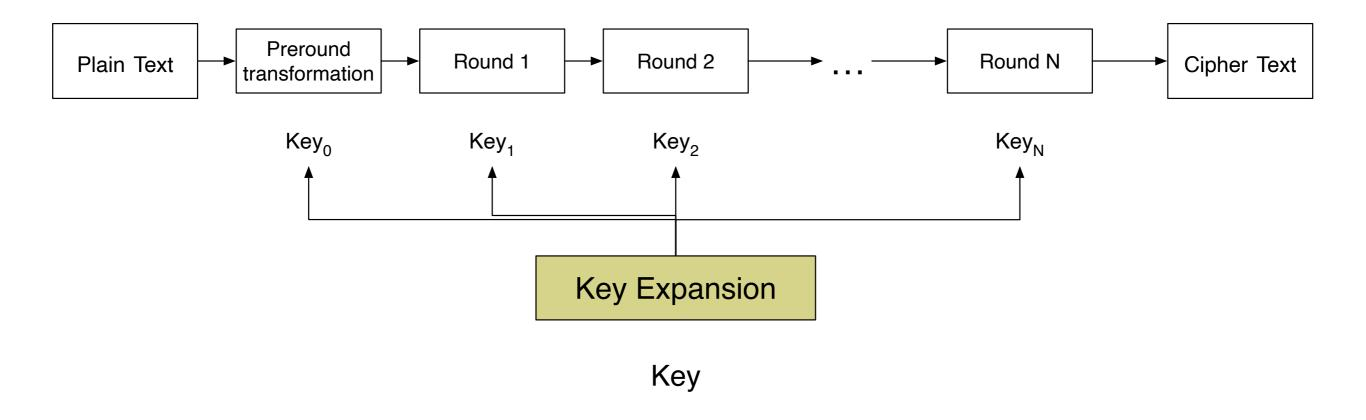
J. Daemen

### AES

Block-based cypher:

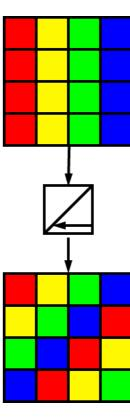


- Each block is encrypted in rounds
  - Key length 128b: 10 rounds
  - Key length 192b: 12 rounds
  - Key length 256b: 14 rounds
- For each round, a different key is produced from the initial key



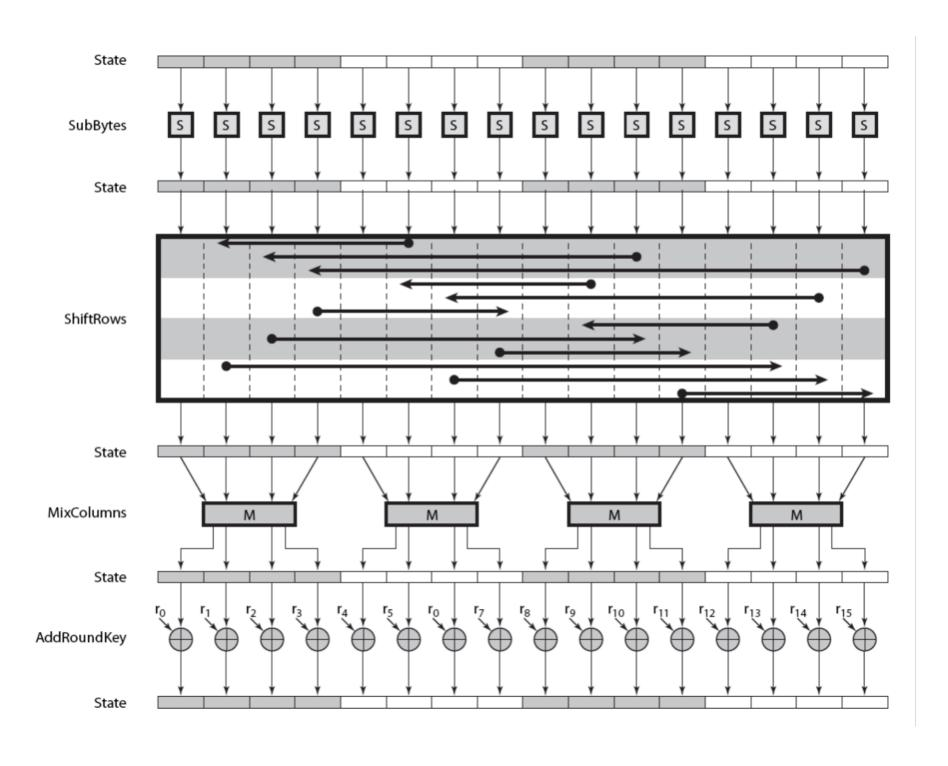
- Write block as a  $4 \times 4$  block of bytes
- Each round:
  - Replaces each byte with a byte using a substitution table
    - S-box: A fixed permutation of 8 bits
    - Derived algebraically in  $\mathcal{Z}_{256}$ , a finite field

- Write block as a  $4 \times 4$  block of bytes
- Each round (based on round key):
  - Replaces each byte with a byte used a substitution table
  - Shifts rows cyclically



- Write block as a  $4 \times 4$  block of bytes
- Each round (based on round key):
  - Replaces each byte with a byte used a substitution table
  - Shifts rows
  - Transform each column by a linear transformation  $C \to \mathbf{A} \cdot C$  with invertible matrix

- Write block as a  $4 \times 4$  block of bytes
- Each round (based on round key):
  - Replaces each byte with a byte used a substitution table
  - Shifts rows
  - Transform each column by a linear transformation  $C \to \mathbf{A} \cdot C$  with invertible matrix
  - Replace block by exclusive or-ing with the round key



- Intel, AMD, and other chip manufacturer created additional instructions for AES calculations
  - Culminating in one instruction per AES round
- This incidentally avoids timing attacks



### Authentication

#### Authentication

- Two different problems
  - Human-Computer Authentication
  - Computer-Computer Authentication

- Based on:
  - Knowledge
    - Passwords, Ability to answer questions, ...
  - Possession
    - Token cards, ATM card, Physical keys
  - Identity
    - Biometrics, IP-address

- Typical attack vectors
  - Online vs Offline attacks
    - Password cracking vs shoulder-surfing
  - Eaves-dropping
    - e.g. shoulder-surfing: Protect by using graphical passwords
  - Spoofing / impersonation
  - Theft of credentials / theft of databases

- Offline password guessing:
  - Passwords are stored as user\_name, hash(password) pairs
- Dictionary attack
  - Generate passwords from a dictionary
- Protection:
  - System administrator runs dictionary attacks against user passwords and sends warnings
  - Insist on strong passwords
  - Use salts to increase password space:
    - user\_name, salt, hash(salt + password)

- Offline password guessing
  - Invert hash with rainbow tables
  - Protection against rainbow tables
    - Make passwords longer
    - Or combine with salts

- Offline attacks
  - Obtain passwords from other breaches
    - as most users reuse passwords
  - Protection (?): Develop password requirements unique to the site
    - Users will no longer remember all passwords
    - Password recovery mechanism is usually weak point

- Eaves-dropping / snooping
  - Capture password as it is being entered
  - Hardware: Fake keyboards, fake connectors, sniff wireless traffic between keyboard and computer
  - Software: Keyloggers installed by Trojans / Phishing



- NIST SP 800-63B Guidelines for passwords At least 8 characters unless generated randomly by organization
  - Passwords need to be vetted against
    - Passwords obtained from previous breach corpuses.
    - Dictionary words.
    - Repetitive or sequential characters (e.g. 'aaaaaa', '1234abcd').
    - Context specific words, such as the name of the service, the username, and derivatives thereof.

- NIST SP 800-63B Guidelines for passwords
  - Use throttling for repeated login attempts
  - NO composition rules (at least one digit, ...)
  - NO forced password changes
  - Give client option to see entered password clearly
  - May display entered letter for a short period

- NIST SP 800-63B Guidelines for passwords
  - Organization has to use approved encryption to store passwords
  - Organization has to use salts and an approved hash
  - Has to iterate hash at least 10000 times or used a keyed hash
  - Organization has to use secure communication channel

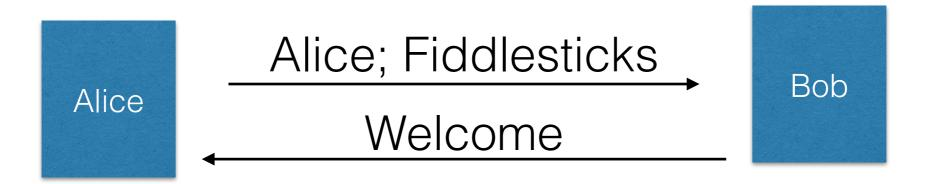
- Authentication tokens (a.k.a. security tokens)
  - Possession of the token (and usually knowledge of a pin) authenticate
  - Passive tokens: Do not interact with the authenticating site
  - Active tokens: Can be used for challenge-response schemes

- Passive tokens:
  - Show a number on a display
  - Number switches every minute
  - User enters number for authentication
  - Authenticating site checks the number
    - against a list
    - against an algorithm
    - usually allows token to be slightly out of sync

- Biometrics
  - Retinal scanner
  - Fingerprint reader
  - Face recognition
  - Iris scanner
  - Handprint readers
  - Voiceprints
  - Keystroke timing
  - Signatures

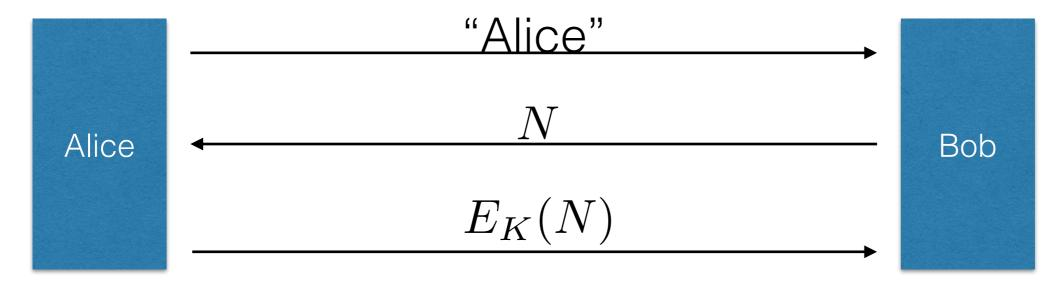
- Threat model
  - Passive sniffing
    - Malicious Mallory can read messages between Alice and Bob
    - but does not change / suppress them
  - Spoofing
    - Mallory pretends to be Alice or Bob
  - Breaking Crypto
  - Man-in-the-Middle
  - Replay attacks
  - Reflection attacks (open several sessions)

Simple password protocol



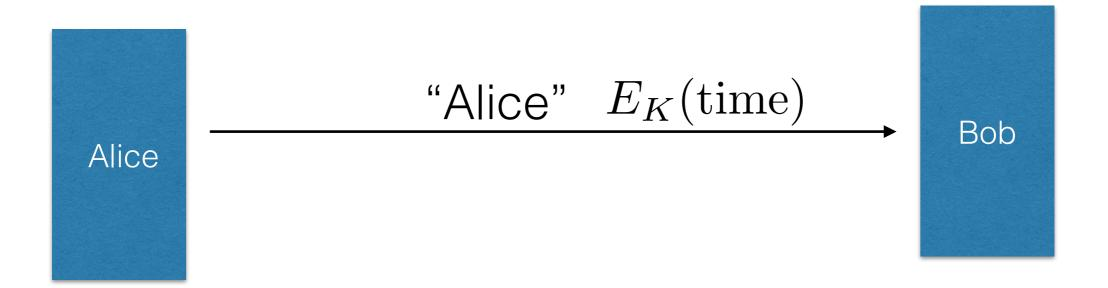
- Vulnerable to:
  - Sniffing
  - Spoofing (Mallory pretends to be Bob)
  - Replay attacks

- One sided authentication (Alice to Bob)
  - Alice and Bob share secret K and use symmetric encryption



- Bob challenges Alice with a random number N.
  - A nonce
- Alice encrypts the random number
- Bob verifies the encryption

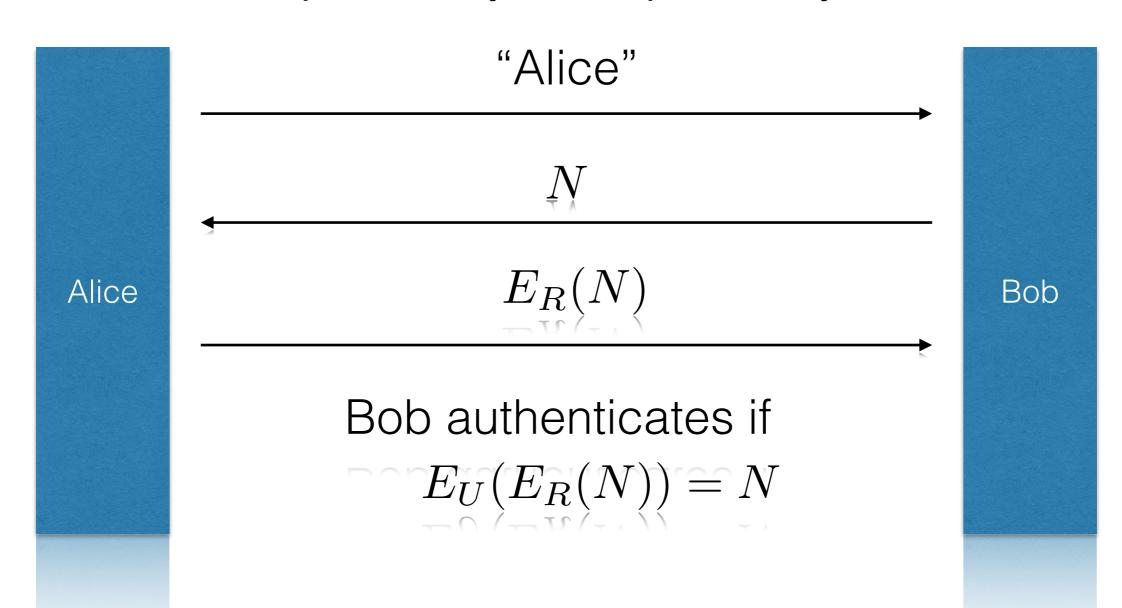
Clock-based scheme



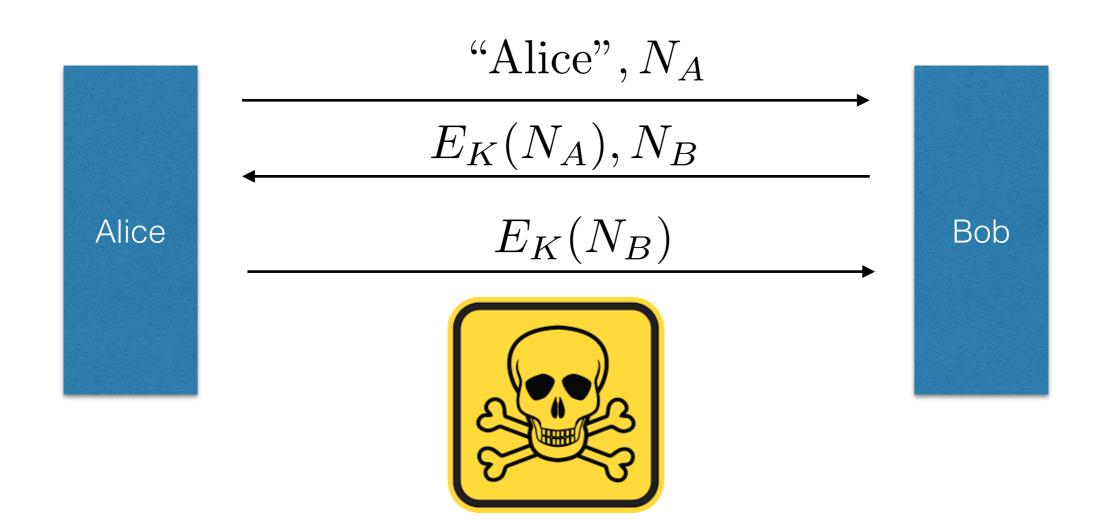
Instead of a challenge, Alice just encrypts the time

#### Authentication

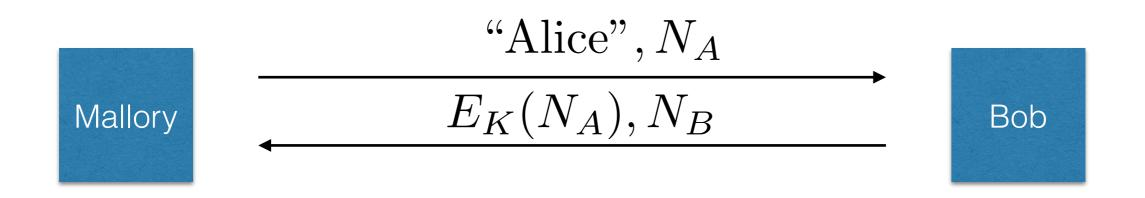
- Public key based one-sided authentication
  - Alice has private key R and public key U



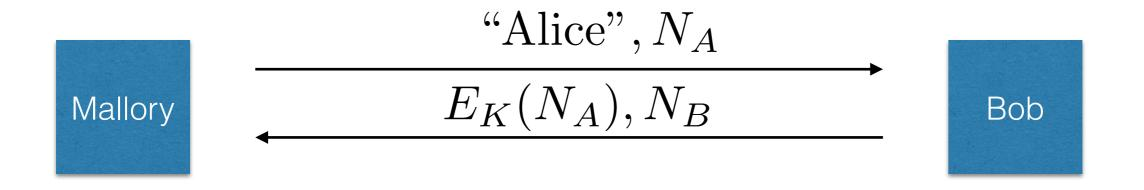
 To save one round, one can have Alice challenge Bob first



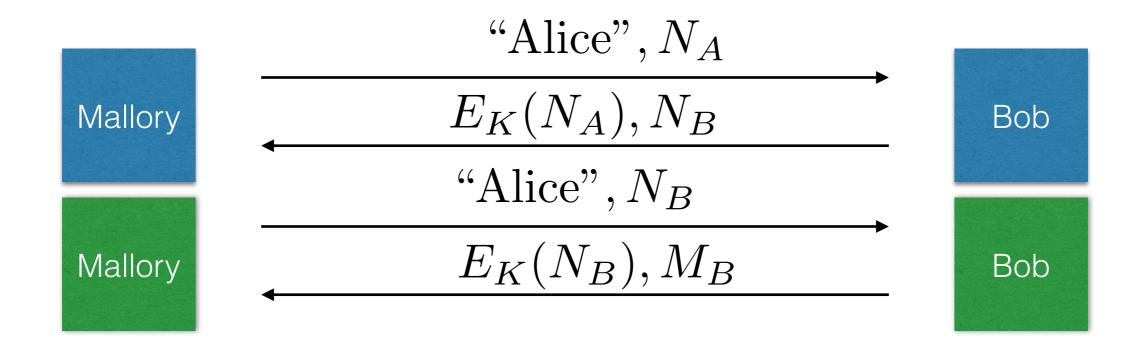
- The three-round protocol is vulnerable to a replay attack
  - Mallory pretends to be Alice.



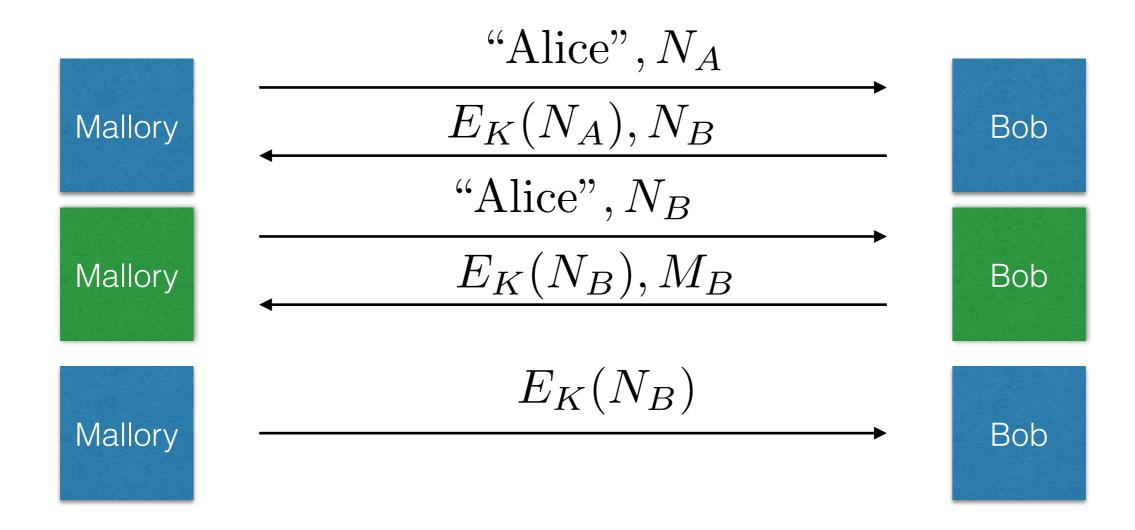
- The three-round protocol is vulnerable to a replay attack
  - Mallory pretends to be Alice.



 Mallory is now stuck. (S)he opens a second connection to Bob.



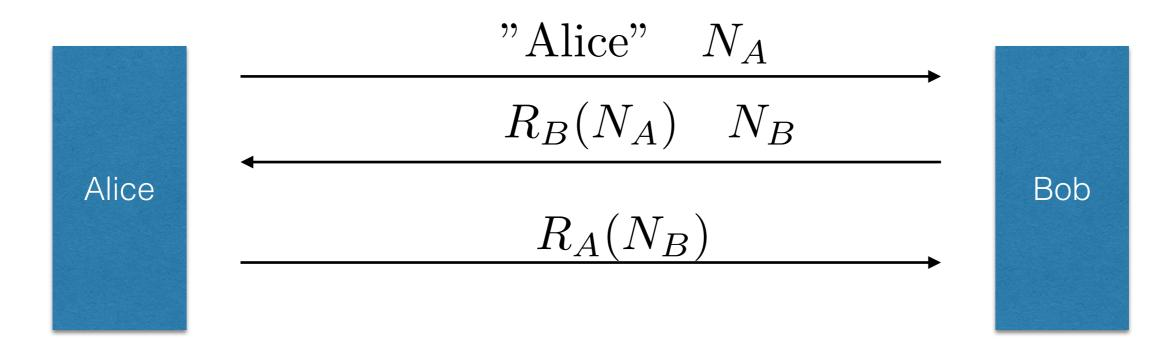
- Mallory reflects Bob's challenge back to Bob
- Bob solves the challenge and poses a new one



- Mallory then returns to the first session
- Reflects Bob's own answer to her challenge in the second session

#### Authentication

Assume that Alice has public key  $R_A$  and private key  $U_A$ 



Alice checks:

$$U_B(R_B(N_A)) == N_A$$

Bob checks:

$$U_A(R_A(N_B)) == N_B$$

- To provide authentication to many different servers:
  - Users & machines have an account with a key distribution center
  - Whenever they need access, they contact the Key Distribution Center (KDC) to obtain credentials for the service
  - Key distribution center implement Single Sign On (SSO)

- KDC
- For single organization:
  - Use Kerberos, based on Needham Schroeder Protocol
- Use web-based authentication protocols like Open Authorization OAuth
  - E.g. Twitter OpenID, Google, Amazon, ...

- Needham Schroeder
  - 1. Alice sends request to KDC, stating her ID and the service she wants to contact

$$N_1$$
, Alice, Bob

Nonce in order to label sessions

- Needham Schroeder
  - 2. KDC sends Alice a message encrypted with the key shared by her and the KDC
    - The nonce as a session identifier
    - The service name
    - A ticket for the service
  - The ticket can only be read by Bob

$$K_A(N_1, Bob, K_{AB}, K_B(K_{AB}, Alice))$$

Since only Bob can read the ticket

$$K_B(K_{AB}, Alice)$$

No need to encrypt it with Alice's key

- Needham Schroeder
  - The KDC's job is now done
  - Alice and Bob mutually authenticate
    - Alice to Bob:

$$K_B(K_{AB}, Alice), K_{AB}(N_2)$$

with an additional nonce

- Needham Schroeder
  - Bob unpacks the ticket and then obtains the nonce
  - Proves that he could unpack the ticket and is therefore Bob by performing an arithmetic operation on Alice's nonce.
  - Adds a nonce of his own.
  - Sends to Alice

$$K_{AB}(N_2-1,N_3)$$

- Needham Schroeder
  - Alice responds by deciphering (proving that she can read the information send by the KDC to her),
  - performing an arithmetic operation on the result
  - and sending it back to Bob

$$K_{AB}(N_3-1)$$

- Alice to KDC:
- KDC to Alice:
- Alice to Bob:
- Bob to Alice:
- · Alice to Bob:

 $N_1$ , Alice, Bob

$$K_A(N_1, Bob, K_{AB}, K_B(K_{AB}, Alice))$$

$$K_B(K_{AB}, Alice), K_{AB}(N_2)$$

$$K_{AB}(N_2-1,N_3)$$

$$K_{AB}(N_3-1)$$

What happens if the message from Bob to Alice is

$$K_{AB}(N_2-1), K_{AB}(N_3)$$



Thomas Schwarz, SJ

- 1994: Advent of WWW and potential for commercialization demands security
- Two possibilities:
  - Security layer could alter browsers
    - Because browsers needed to provide security
  - Security layer could change OS and network stack
    - But it would take years for OS to penetrate market
  - Needed to get incentives right:
    - Only e-commerce and browser manufacturers were enthusiastic

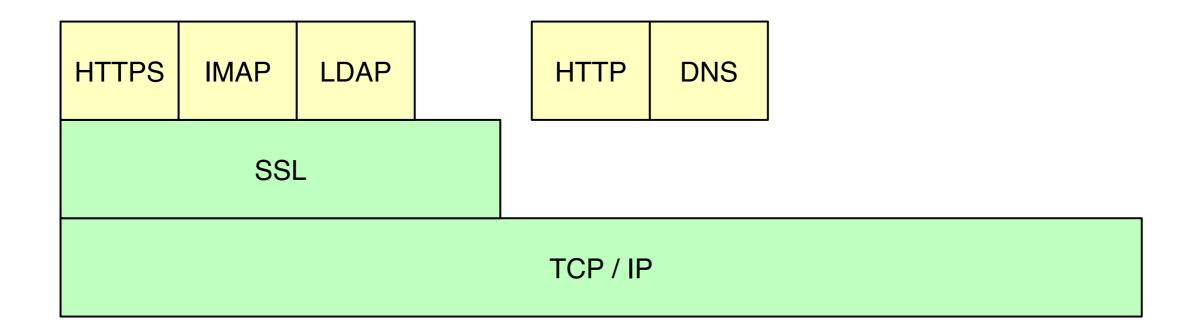
- SET Secure Electronic Transaction
  - Cardholders and merchants need to register with a CA first
  - Customer decides on purchase at web-site
  - Sends payment information: Two linked messages, one for merchant, one for merchant's bank
  - Merchant forwards card information to bank
  - Bank checks with card issuer for payment authorization
  - Issuer sends authorization to bank
  - Merchant completes order and confirms to customer
  - Merchant captures transaction from their bank
  - Issuer sends invoice to customer

- SET is more secure than SSL
- But has more stakeholders
  - All need to cooperate,
  - but only some are incentivized
- And so SET was late on the market-place

- SSL:
  - Authenticates websites
    - If customer can evaluate certificate
    - So evaluation of certificate has migrated to browser
  - Protects privacy of communication
  - Simulates selling wares through the phone, an established mechanism

- SSL
  - Provides limited functionality
  - Is still open to fraud
    - But loss rates are manageable
  - Needed to be implemented above the OS
    - And changed just browser design

Part of the network layer that provides security



REQ, List of supported Crypto,  $R_{Alice}$ 

Bob's certificate, Crypto selected,  $R_{\text{Bob}}$ 

Alice invents S, calculates K

 $U_{\text{Bob}}(S)$ , hash<sub>K</sub>(previous two messages)

 $U_{\text{Bob}}(S)$ , hash'<sub>K</sub>(previous two messages)

$$K = f(S, R_{Alice}, R_{Bob})$$

- Session key K derived from random values by both parties
  - S pre-master secret
  - K master secret
- Only Bob is authenticated
  - Which means client has to authenticate within the application in order to process payment information

- Session recovery:
  - Both sides need to remember *K*
  - Bob needs to set a session-ID
- After authentication, both sides reuse K

Session-ID, Crypto Proposed  $R_{Alice}$ 

Session-ID, Crypto Selected  $R_{\text{Bob}}$ 

 $hash_K(Previous Messages)$ 

 $hash'_K(Previous Messages)$ 

- Crypto-protocol negotiation
  - All protocols are defined and have an identity number
- Decision:
  - Version 2: Bob sends a list of protocols in message 2 that he deems acceptable and Alice sends her selection in message 3
  - Version 3: Bob selects a protocol in message 2

- Downgrade attack in Version 2
  - There is no integrity protection in the initial exchange and a MitM could change Bob's message to select a weak crypto
- Truncation attack:
  - MitM inserts a TCP code indicating that the session has finished
  - Recipient does not pick up the rest of the message
  - Version 3 uses a closing handshake to terminate sessions properly

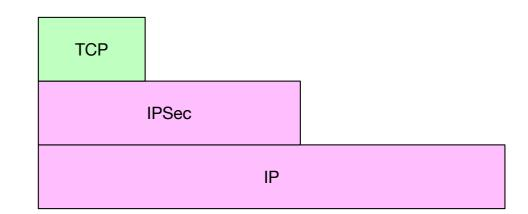
- Export Rules:
  - SSL version 2 has keys of 128b
  - Export rules prohibited keys of this length
  - Export versions:
    - In her second message, Alice sends an S of 40b protected by public key and the other 88b in plain text

- Goal is to make IP secure
- Started in 1995 at IETF
- Is now supported by all major OS
- Relies on IP version 6
- Which is still not universal
  - Applications should be oblivious to use of IPSEC
- Change OS, leave App design alone

# Security in the Networking Stack

- Operating at a higher levels allows attacks at lower levels
  - Example: SSL is above TCP-layer
    - Adversary can introduce TCP packages with given packet numbers
    - OS drops genuine TCP packages with those packet numbers
    - SSL is missing packets and has to close

- IPSec
  - Tries to make IP secure
    - Sits above IPv6 and below TCP-layer
  - Uses two distinct phases:
    - Session key establishment phase
      - Manual configuration
      - IKE (Internet key exchange)
    - Use phase



- Uses Security Associations (SA)
  - One-way connection
  - So, Alice and Bob have each their own SA
  - Cryptographically protected connection
  - All IPSec packages have a Security Parameter Index (SPI)
  - Everybody has a SA database
    - SPI is used as an index into the SA database
  - If Alice sends a packet to Bob, the SPI tells Bob what SA to use and the SA tells Bob what to do with the package
  - For multicast: SPI set by sender instead of recipient

- SA database
  - Alice wants to send Bob (identified by IP address) a package
  - Alice looks for Bob in her SA database
  - Database returns:
    - SPI
    - Key
    - Algorithms to use
    - Sequence numbers

•

- Bob receives a packet
  - Bob retrieves the SPI from the package
  - Looks for the corresponding entry
  - Bob gets
    - key
    - algorithm
    - sequence number

- Security policies database
  - IPSec has a database with contents similar to that of a firewall
    - Based on IP header source, destination, TCP port ... determines whether
      - to drop the packet
      - to resend the packet
      - to accept with IPSec protection
      - to protect with IPSec and how

- Use phase works in two modes:
  - Authentication Header AH
  - Encapsulating Security Payload: ESP
- Only integrity protection
  - Uses AH header
  - Proves that messages have been received completely from a given device
- Optional integrity protection and Optional Privacy
  - Uses ESP header
  - Allows packets to be encrypted
  - Allows integrity of packets to be checked

- Difference between AH integrity protection and ESP integrity protection
  - AH allows inspection by firewalls and routers

- IPSec has two modes:
  - Transport
    - Just adds an IPSec header to IP-packet
  - Tunnel
    - Creates a new IP header and a new IPSec header

#### Transport

IP Header IPSec Header IP payload

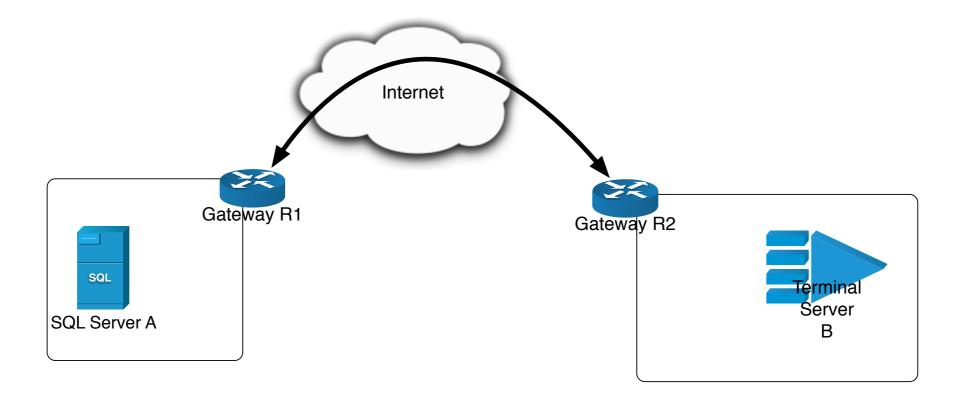
#### Tunnel



Original Packet	IPsec Package in Transport Mode	IPSec Package in Tunnel Mode
IP header   rest	IP header   IPsec header   rest	new IP hdr   IPSec   IP header   rest

- Most frequent mode for IPSec:
  - Virtual Private Networks

IPSec in Tunnel Mode
IP: src = R1, dst = R2 | ESP | {IP: src=A, dst=B | payload}



#### Authentication Header

1B	1B	2B	4B	4B	variable
Next header	Payload length	Unused	SPI	Sequence Number	Authentication data

- Next header: position of protocol field of encapsulated package
- Payload length: Size of AH header in words.
- SPI (Security Parameter Index)
- Sequence number: Used by AH to recognize replayed packages. Not identical with TCP package number.
- Authentication data: Cryptographic integrity check on the payload data.

- Authentication Header
  - Uses a MAC to protect IP header fields against alteration
    - Some <u>mutable</u> attributes are excluded because they are changed by routers
      - Fragmentation, Time-to-live
    - Some attributes change predictably
      - Source routing: IP destination changes
    - Predictable attributes are protected by AH

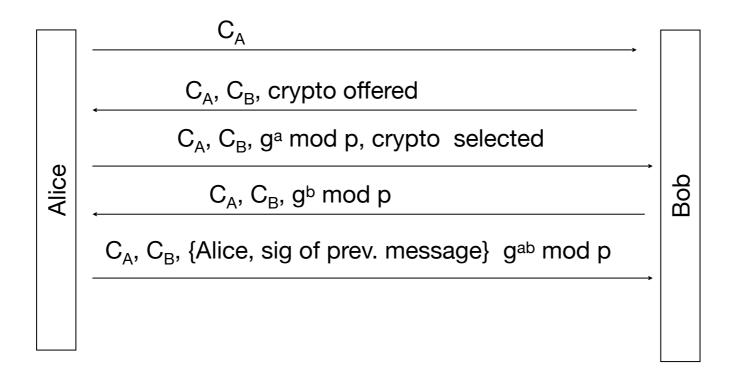
#### ESP Header

4	4	var.	var.	var.	1	1	var.
SPI	Sequence number	IV	data	padding	padding length	Next header / protocol type	Authenticat ion data

- o SPI
- Sequence Number (same as for AH)
- o IV Initialization Vector (used by some cryptographic algorithms
- o Data: protected data, possibly encrypted (e.g. TCO header)
- o Padding: needed to make data multiple of block size.
- Padding length
- o Next header: Protocol field in IPv4 or next header in IPv6
- Authentication data: Cryptographic integrity check.

- Why AH
  - AH is not subject to export control
    - No longer important
  - AH protects IP header
    - Which is not very useful

- Internet Key Exchange (IKE)
  - Serves to establish a session key
  - Serves to establish a SA
  - Derived from Photuris and SKIP protocols



**Photuris** 

#### SKIP

- SKIP Simple Key Management for Internet Protocols
  - Predecessor of IKE and very common in the 90s
  - Public Diffie-Hellman keys

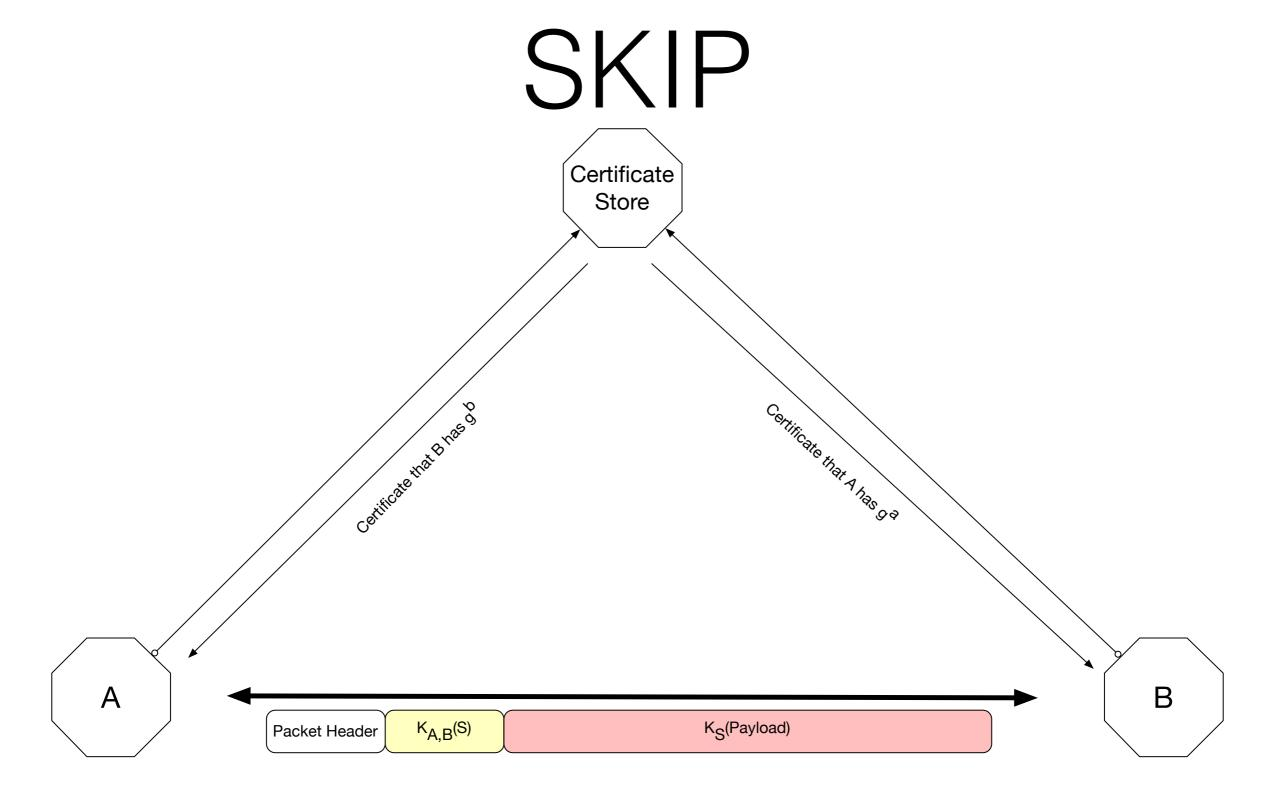
### SKIP

- Public Diffie-Hellman keys
  - ullet Everybody agrees on the algebraic structure, such as  $\mathbb{Z}_p$
  - ullet Everybody agrees on the generator  $g\in\mathbb{Z}_p$
  - Everyone has a secret number a and publishes  $g^a$ 
    - Manual distribution
    - Trusted directory
    - Signed by owner
    - Part of certificate
  - Two parties use the Diffie-Hellman protocol to agree on a key

$$K_{\text{A.B}} = g^{ab}$$

#### SKIP

- Packets contain
  - Packet key
  - Packet key encrypted with the common Diffie-Hellman key (KEK)



- History:
  - SKIP and Photuris are two different proposals in 1995
  - Internet Security Association and Key Management Protocol ISAKMP 1998
    - NSA framework for UDP
  - Oakley protocol is part of ISAKMP
  - SKEME (Security Key Exchange Mechanism) 1996
  - IKE (RFC 2407) 1998
    - Uses ideas of Oakley and SKEME
    - Uses ISAKMP as framework
    - 150 pages of documentation

- Key establishment
  - Can be manual
  - Can use IKE

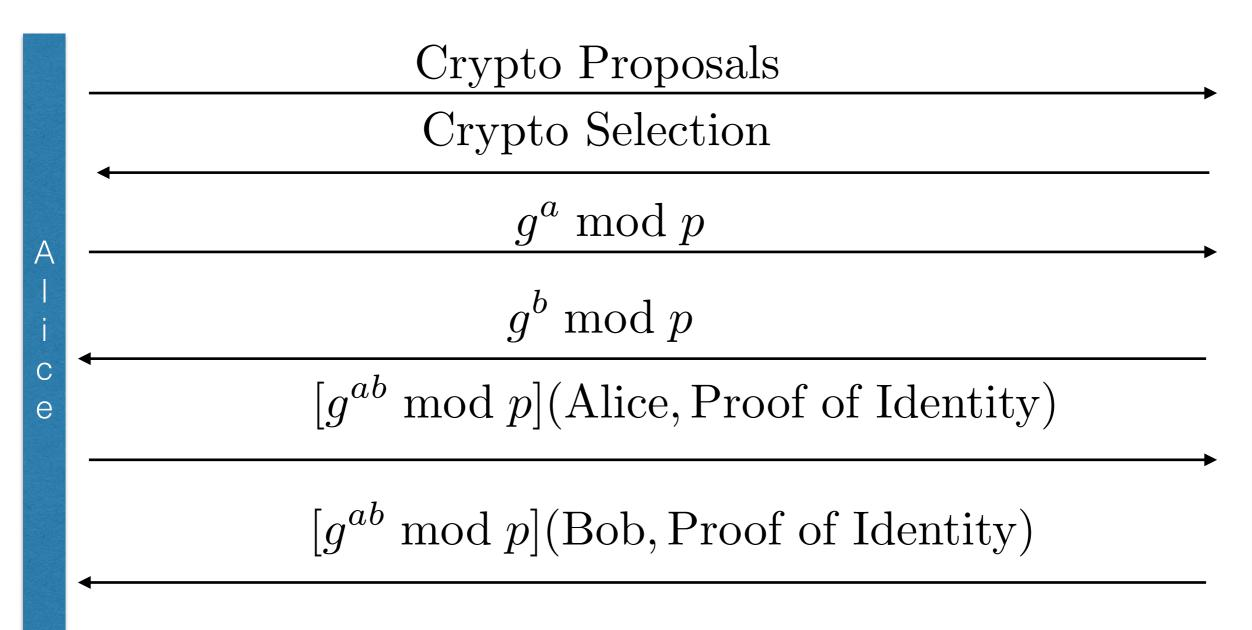
- Phase 1:
  - Mutual authentication and session key establishment
    - Uses identities and secrets (such as public keys or shared secrets)
- Phase 2:
  - SA (Security Association) establishment

- Idea of phases:
  - Can use same authentication to establish SAs
    - You need at least two per conversation
  - Authentication might be use by more than a single protocol
  - Session key and global key changes are more simple
  - Can establish connections with different security properties
    - E.g. not guarantee confidentiality for bulk data

- IKE-Phase 1:
  - Several modes
  - Aggressive mode

```
g^a \mod p, Alice, Crypto proposal g^b \mod p, Crypto selection, g^{ab} \mod p(Proof of identity) g^{ab} \mod p(Proof of identity)
```

IKE-Phase 1: Principal mode



- IKE phase 1 uses one of these possibilities:
  - Pre-shared key
  - Public key for encryption
    - Two versions of protocol
  - Proof of identity based on key-type
  - Cookies
    - Uses two cookies interchanged in the first two messages (as in Photuris)
      - Which are useless because Bob needs to maintain state
    - IKE interchange is identified by two additional nonces

- Phase Two: Setting up SAs
  - Quick mode
    - Connected to a phase 1 interchange
    - Uses the Photuris cookies generated in phase

 $X, Y, Crypto-protocols proposed, SPI_A, nonce_A$ 

 $X, Y, \text{Crypto-protocols accepted, } \text{SPI}_B, \text{nonce}_B$ 

X, Y, ack

## SSH/SCP/SFTP/FISH

- Protocol suite implemented on top of OS
  - Provide
    - Authentication, Integrity, Confidentiality
  - SCP/SFTP/FISH:
    - Moving files in a secure manner
  - SSH:
    - Secure remote command execution
  - SSHFS:
    - Mounting a remote directory in a secure manner

- SSHv1
  - Client contacts sender at port 22
  - Client and Server interchange their ssh-versions
  - Change to a packet based protocol
    - Packets are:
      - 4B length
      - 1-8B padding
      - 1B packet code
      - payload
      - 4B for identity verification

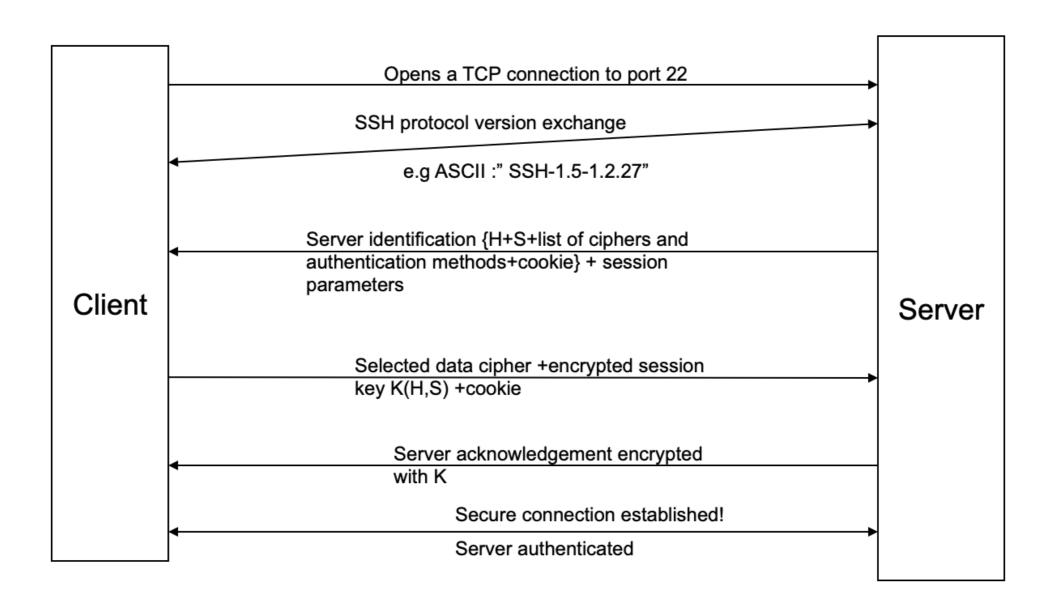
- SSHv1
  - Server answers with
    - Guest key
    - Server key
    - Cookie (8 random bytes)
    - List of protocols (encryption, compression, authentication)
  - Both calculate a session identifier of 128b

- SSHv1
  - When the client receives the guest key, the client looks for the key in the known-host database
  - If the guest key is there, continues
  - If the guest key is not there: asks the user
  - If the guest key is different: alarms the user to a possible fraud
- Assumption: You trust the first time around

- Client now generates a random session key
- Client sends crypto-protocol list and this session key encrypted by
  - Server key
  - Public key of host
- Both sides now use the session key
- Server is now authenticated
  - SSH tries Kerberos, Rhosts, RhostsRSA, Public Key, TIS, password
- At this point, the client relies on the identity of the sender
- · Server authenticates client at this point, usually through password

- Changes to version 2:
  - Removed some vulnerabilities
  - is made modular
  - supports more protocols
  - has better integrity protection
  - Restricts user authentication to
    - Public key: DSA, RSA, OpenPGP
    - IP-address
    - Password

### SSHv1



H – host key; S- Server Key; cookie- sequence of 8 random bytes; K- session key

# SSH Tunneling

- SSH Port Forwarding:
  - Local SSH client establishes a connection with a remote SSH server
  - Connection is forwarded to a resource within the trusted internal network

Application

SSH — L local\_port:destination\_server\_ip:remote\_port ssh\_server\_hostname

resource

SSH Server

Resource

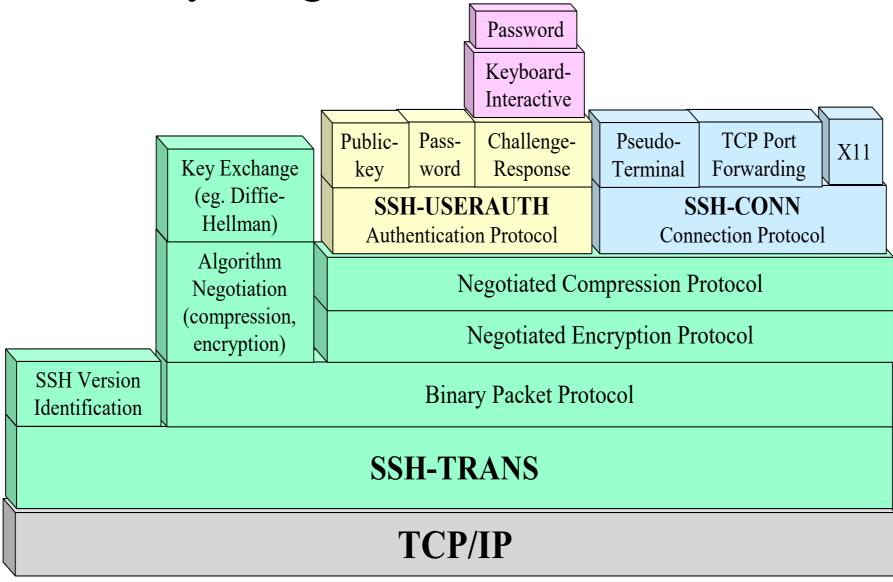
Server

# SSH Tunneling

- Example:
  - SOCKS Socket Secure
    - Facilitates communication through a fire-wall
    - Socks proxy server creates a TCP connection on behalf of a client
      - Exchanges packets between client and actual server
    - Not accessible to protocols below TCP, such as ARP, ping, Nmap, ...
    - But HTTP, HTTPS, POP3, SMTP, FTP, ...

#### SSH-2

Layering of SSH-2 Protocols



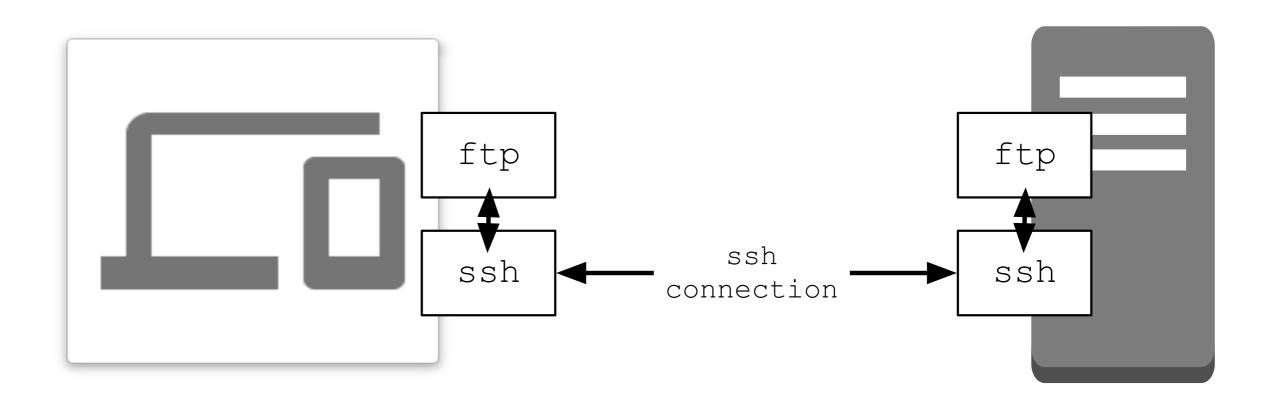
### SSH-2


- SSH transport layer
  - initial connection, packet protocol, server authentication, basic encryption and integrity services
- SSH authentication layer
  - Uses public key, host based, or password
- SSH connection protocol
  - Permits different services uses an SSH channel

# SSH Tunneling

- Use dynamic port forwarding on SSH client to create a SOCKS proxy
  - ssh —D local\_port ssh\_server\_hostname

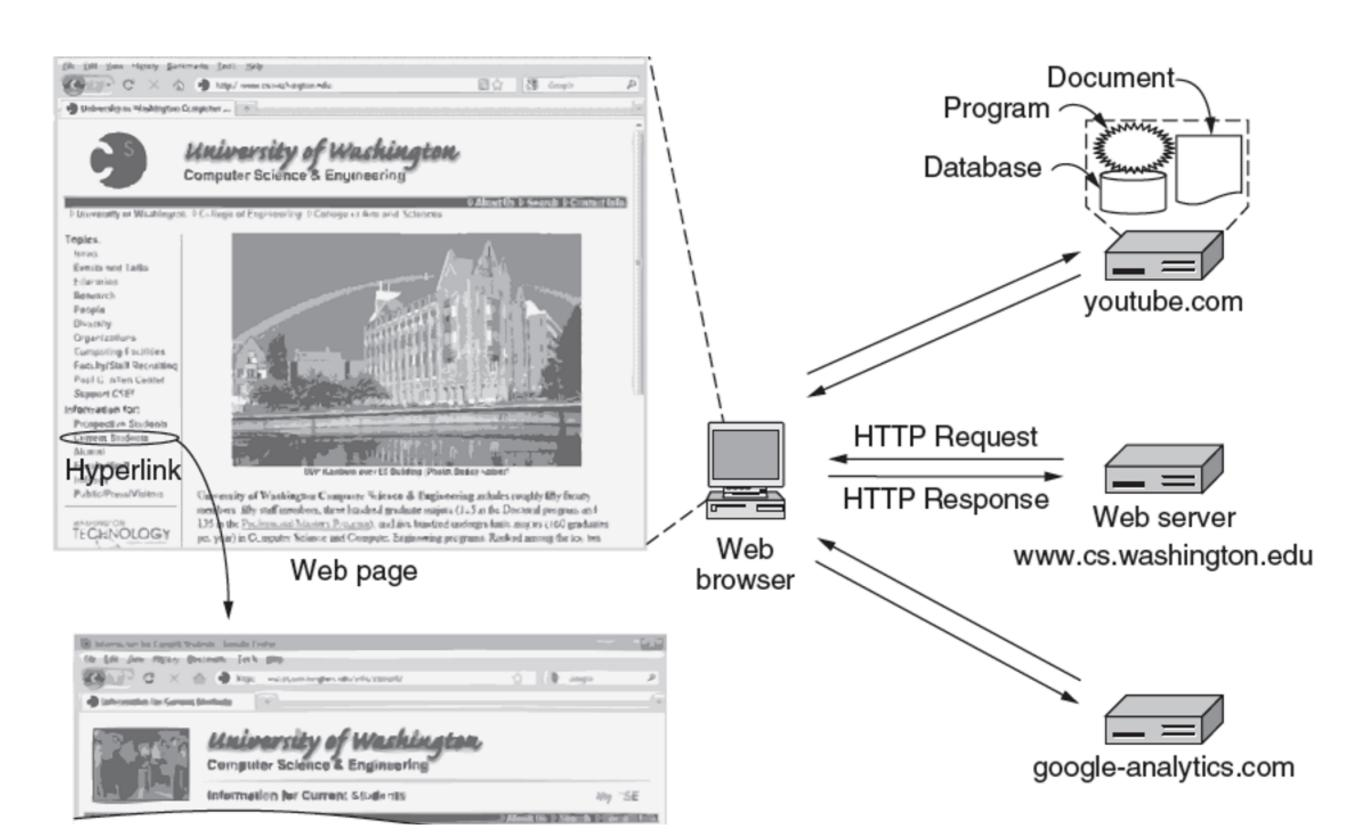
# SSH Tunnelling





Tim Berners-Lee

Thomas Schwarz, SJ



#### Pages are named with URLs (Uniform Resource Locators)

Example: <a href="http://www.phdcomics.com/comics.php">http://www.phdcomics.com/comics.php</a>

Protocol Server Page on server

Name	Used for	Example
http	Hypertext (HTML)	http://www.ee.uwa.edu/~rob/
https	Hypertext with security	https://www.bank.com/accounts/
ftp	FTP	ftp://ftp.cs.vu.nl/pub/minix/README
file	Local file	file:///usr/suzanne/prog.c
mailto	Sending email	mailto:JohnUser@acm.org
rtsp	Streaming media	rtsp://youtube.com/montypython.mpg
sip	Multimedia calls	sip:eve@adversary.com
about	Browser information	about:plugins

- 1989: Tim Berners-Lee @ CERN
  - Access documents freely through hyperlinks
- Hypertext:
  - Memex: Vannevar Bush 1940s: associative indexing
  - Douglas Engelbart 1960s: oN-Line System (NLS) for office automation
    - creates link between different documents and services
    - Uses mouse and window manager

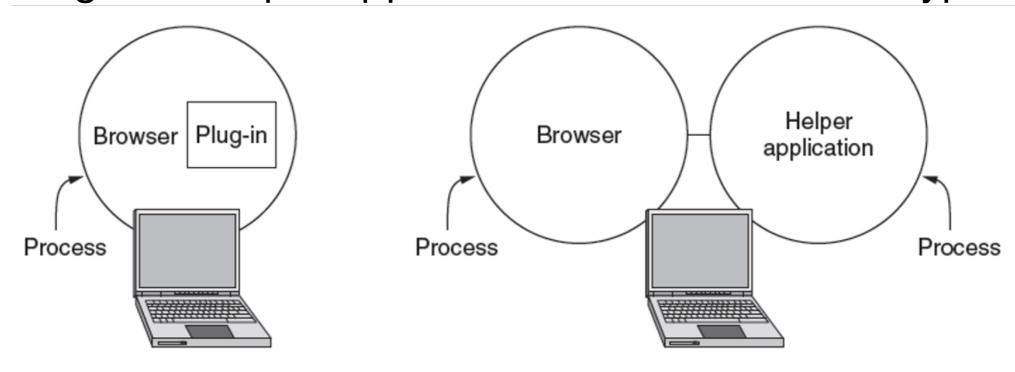
 Ted Nelson 1963 — : Xanadu — a "docuverse" where all information ever created will be available to everyone else

- Hypertext:
  - Links connect a universe of documents
  - Later became hypermedia
- Markup language
  - Originally for annotating an electronic document
    - Typesetting in troff
  - Standard Generalized Markup Language SGML ISO 8879:1986
  - HTML (1991)
  - XML (1998)

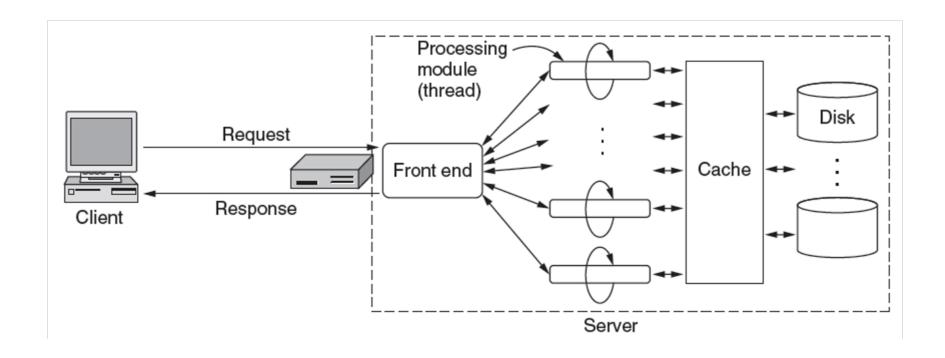
- Uniform Resource Locator URL
  - Protocol field + Canonical Resource Name
  - <scheme>://<host>:<port>/<path>;<parameters>?<query>#<fragment>
- Uniform Resource Name URN
  - Globally unique, persistent identifier
    - Independent of location
- Uniform Resource Identifier
  - Collection of URLs and URNs

- Steps a client (browser) takes to follow a hyperlink:
  - Determine the protocol (HTTP)
  - Ask DNS for the IP address of server
  - Make a TCP connection to server
  - Send request for the page; server sends it back
  - Fetch other URLs as needed to display the page
  - Close idle TCP connections
- Steps a server takes to serve pages:
  - Accept a TCP connection from client
  - Get page request and map it to a resource (e.g., file name)
  - Get the resource (e.g., file from disk)
  - Send contents of the resource to the client.
  - Release idle TCP connections

- Content type is identified by MIME types
  - Browser takes the appropriate action to display
  - Plug-ins / helper apps extend browser for new types



- Performance at the web-server side
  - Caching
  - Multiple threads
  - Frontend



- WWW was stateless, but e-commerce needs state
- Cookies support stateful client/server interactions
  - Server sends cookies (state) with page response
  - Client stores cookies across page fetches
  - Client sends cookies back to server with requests

#### Examples:

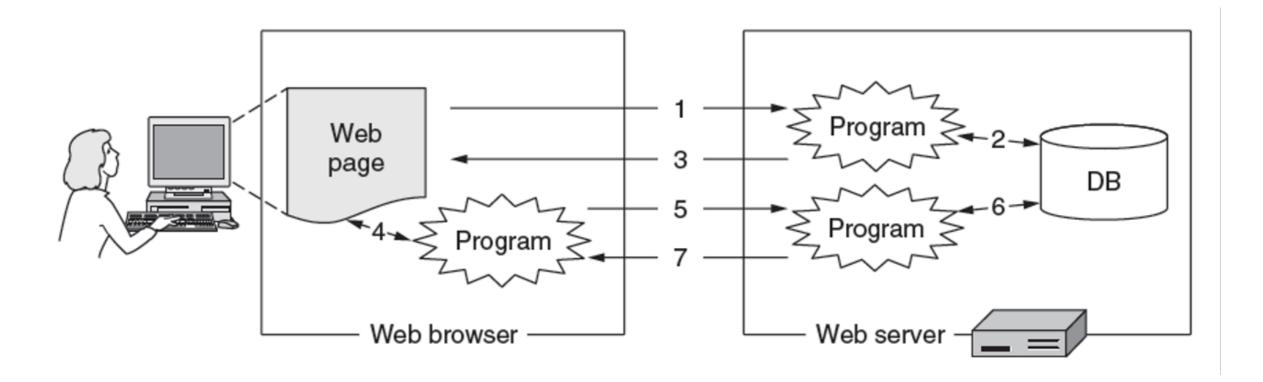
Domain	Path	Content	Expires	Secure
toms-casino.com	/	CustomerID=297793521	15-10-10 17:00	Yes
jills-store.com	/	Cart=1-00501;1-07031;2-13721	11-1-11 14:22	No
aportal.com	/	Prefs=Stk:CSCO+ORCL;Spt:Jets	31-12-20 23:59	No
sneaky.com	/	UserID=4627239101	31-12-19 23:59	No

- Static webpages
  - Simple files with same contents each viewing
  - Can be interactive
    - HTML with embedded contents
    - Forms that gather input
    - Style sheets
    - Vector graphics, ...

#### Evolution of html

Item	HTML 1.0	HTML 2.0	HTML 3.0	HTML 4.0	HTML 5.0
Hyperlinks	X	X	X	X	X
Images	X	X	X	X	X
Lists	X	X	X	X	X
Active maps & images		X	X	X	X
Forms		X	X	X	X
Equations			X	X	X
Toolbars			X	X	X
Tables			X	X	X
Accessibility features				X	X
Object embedding				X	Х
Style sheets				X	Х
Scripting				X	X
Video and audio					X
Inline vector graphics					X
XML representation					Х
Background threads					Х
Browser storage					Х
Drawing canvas					Х

- Dynamic pages are generated by programs running at the server (with a database) and the client
  - E.g., PHP at server, JavaScript at client
  - Pages vary each time like using an application



Web page that gets form input and calls a server program

```
<html>
  <body>
  <form action="action.php" method="post">
   Please enter your name: <input type="text" name="name"> 
   Please enter your age: <input type="text" name="age"> 
  <input type="submit">
   </form>
  </body>
  </html>
```

PHP server program that creates a custom Web page

```
<html>
  <body>
  <h1> Reply: </h1>
  Hello <?php echo $name; ?>.

Prediction: next year you will be <?php echo $age + 1; ?>
  </body>
  </html>
```

Resulting Web page (for inputs "Barbara" and "32")

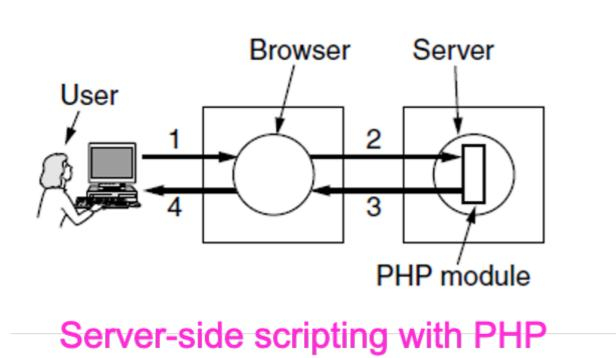
```
<html>
<body>
<h1> Reply: </h1>
Hello Barbara.
Prediction: next year you will be 33
</body>
</html>
```

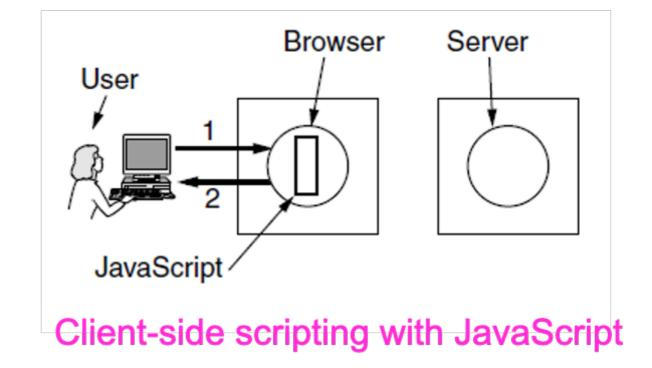
JavaScript program produces result page in the browser

First page with form, gets input and calls program above

```
<html>
<head>
<script language="javascript" type="text/javascript">
function response(test_form) {
  var person = test_form.name.value;
  var years = eval(test_form.age.value) + 1;
  document.open();
  document.writeln("<html> <body>");
  document.writeln("Hello " + person + ".<br>");
  document.writeln("Prediction: next year you will be " + years + ".");
  document.writeln("</body> </html>");
  document.close();
</script>
</head>
<body>
<form>
Please enter your name: <input type="text" name="name">
>
Please enter your age: <input type="text" name="age">
>
<input type="button" value="submit" onclick="response(this.form)">
</form>
</body>
</html>
```

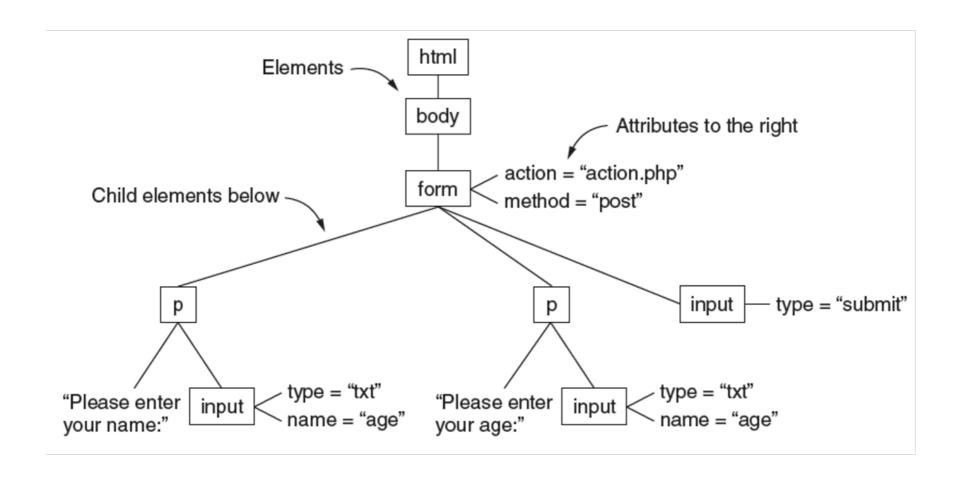
```
</loopless</li></html>
```





- Web applications use a set of technologies that work together, e.g. AJAX:
  - HTML: present information as pages.
  - DOM: change parts of pages while they are viewed.
  - XML: let programs exchange data with the server.
  - Asynchronous way to send and retrieve XML data.
  - JavaScript as a language to bind all this together.

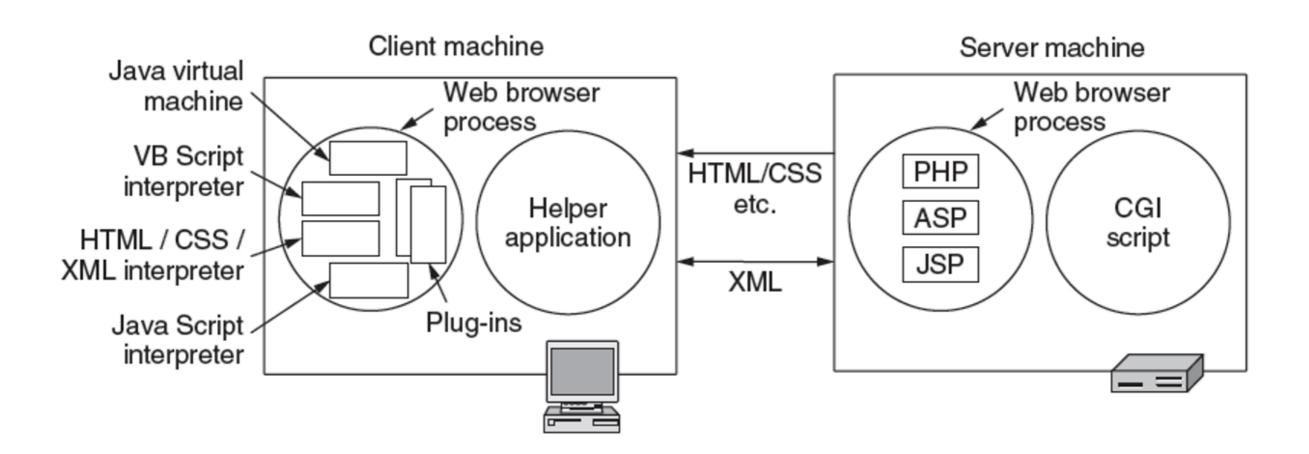
 Document Object Model (DOM) represents web-pages as a tree that can be altered



XML captures structure

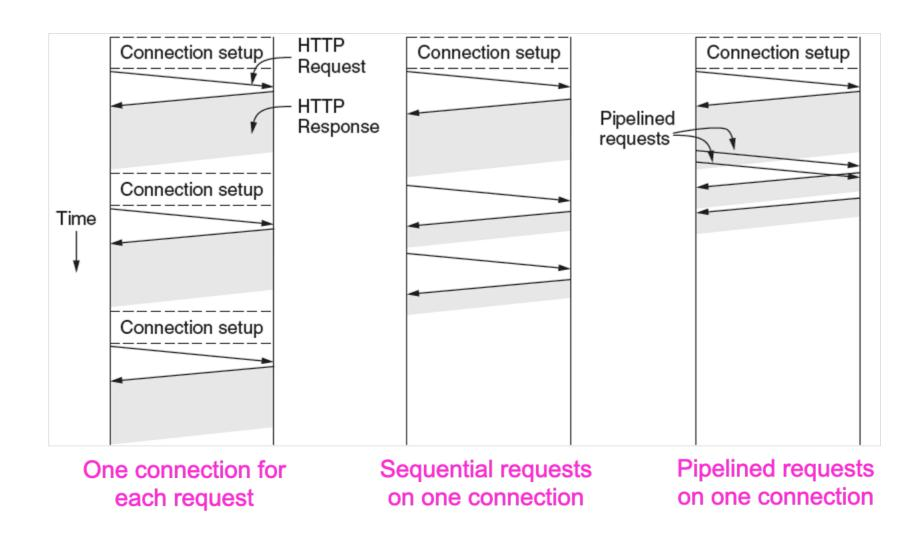
```
<?xml version="1.0" ?>
<book_list>
<book>
  <title> Human Behavior and the Principle of Least Effort </title>
  <author> George Zipf </author>
  <year> 1949 </year>
</book>
<book>
  <title> The Mathematical Theory of Communication </title>
  <author> Claude E. Shannon </author>
  <author> Warren Weaver </author>
  <year> 1949 </year>
</book>
<book>
  <title> Nineteen Eighty-Four </title>
  <author> George Orwell </author>
  <year> 1949 </year>
</book>
</book_list>
</book_list>
```

Browsers and servers use sets of technology



- HTTP (HyperText Transfer Protocol) is a request-response protocol that runs on top of TCP
  - Fetches pages from server to client
  - Server usually runs on port 80
  - Headers are given in readable ASCII
  - Content is described with MIME types
  - Protocol has support for pipelining requests
  - Protocol has support for caching

HTTP1 uses persistent connections



• HTTP request methods

	Method	Description
Fetch a page →	GET	Read a Web page
	HEAD	Read a Web page's header
Used to send →	POST	Append to a Web page
input data to a server program	PUT	Store a Web page
oorvor program	DELETE	Remove the Web page
	TRACE	Echo the incoming request
	CONNECT	Connect through a proxy
	OPTIONS	Query options for a page

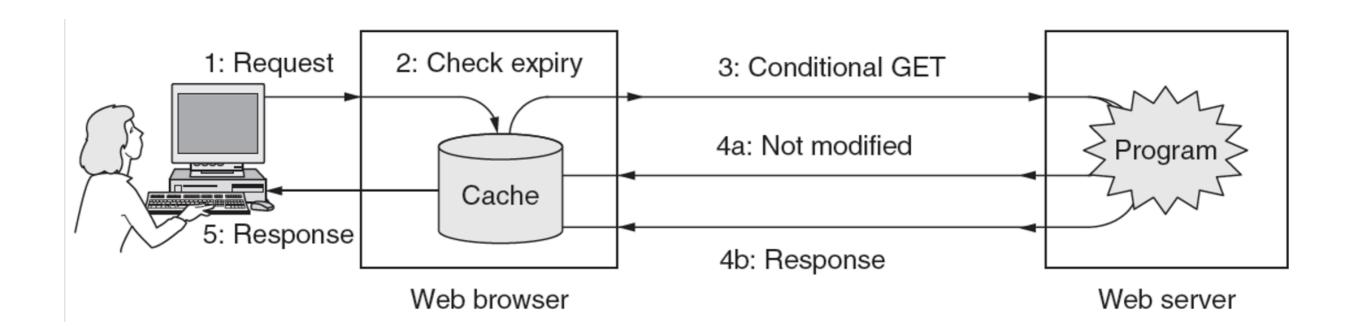
• HTTP uses response codes

Code	Meaning	Examples
1xx	Information	100 = server agrees to handle client's request
2xx	Success	200 = request succeeded; 204 = no content present
Зхх	Redirection	301 = page moved; 304 = cached page still valid
4xx	Client error	403 = forbidden page; 404 = page not found
5xx	Server error	500 = internal server error; 503 = try again later

• HTTP headers carry information

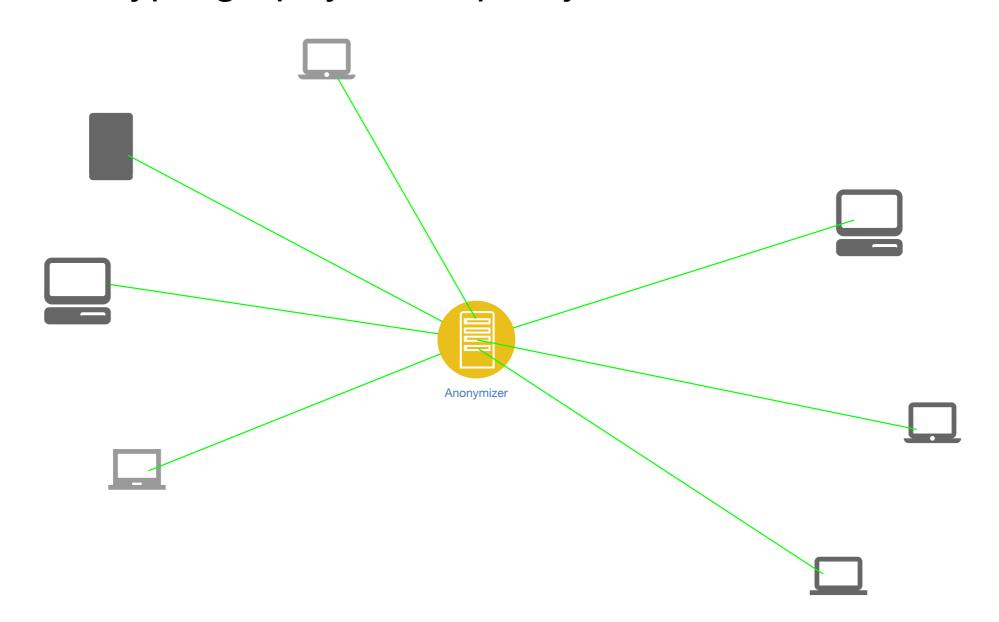
Function	Example Headers
Browser capabilities (client → server)	User-Agent, Accept, Accept-Charset, Accept- Encoding, Accept-Language
Caching related (mixed directions)	If-Modified-Since, If-None-Match, Date, Last- Modified, Expires, Cache-Control, ETag
Browser context (client → server)	Cookie, Referer, Authorization, Host
Content delivery (server → client)	Content-Encoding, Content-Length, Content- Type, Content-Language, Content-Range, Set- Cookie

- HTTP caching checks to see if the browser has a known fresh copy, and if not if the server has updated the page
  - Uses a collection of headers for the checks
  - Can include further levels of caching (e.g., proxy)



- Web Searches
  - Web crawling:
    - Follow links to create an index of reachable pages
    - Exception: "Deep Web"
    - Not to be confused with "Dark Web"
  - Web scraping:
    - Extract information programmatically from web sites
    - https://tschwarz.mscs.mu.edu/Classes/PDS2021/Week9Exercises/presentation.mp4

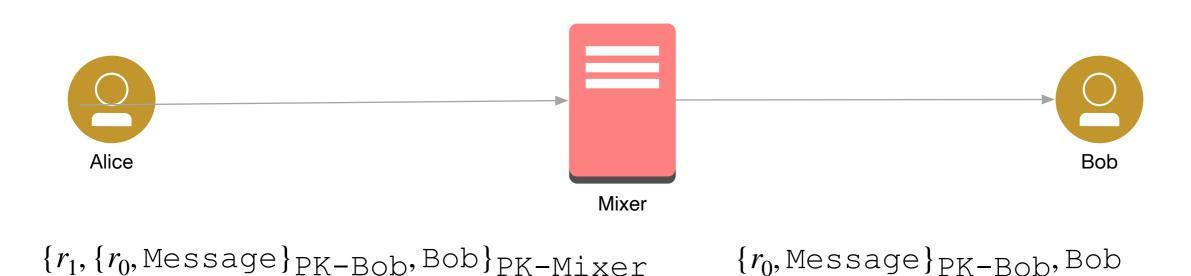
- Anonymizers
  - Use cryptography and a proxy



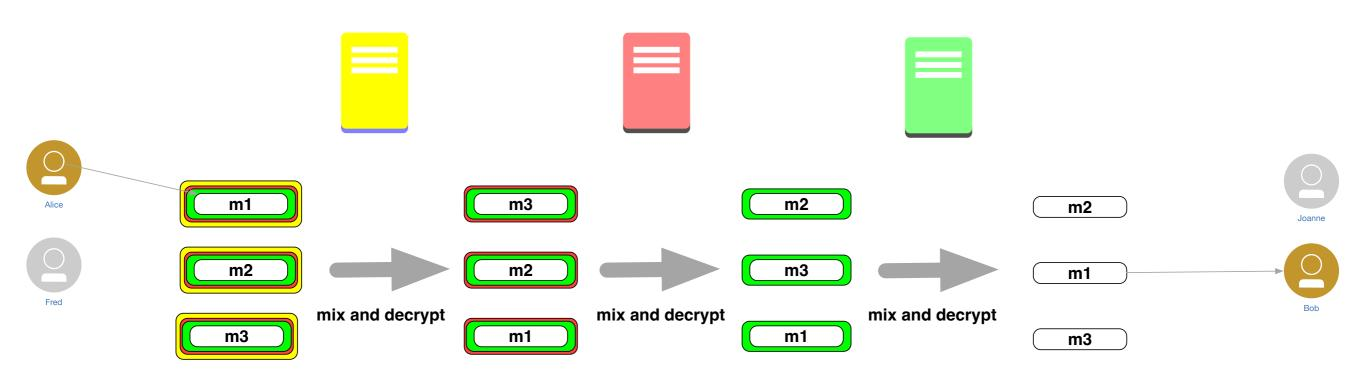
- Adversary who observes:
  - Can tell that there is traffic: Alice is communicating
  - Cannot follow a message: But with whom?
    - Anonymizers mix messages from different streams in an unpredictable manner
    - Anonymizers will generate synthetic load if necessary
- Adversary who controls the anonymizer
  - Sees all messages and traffic: Alice is telling this to Bob

- Onion Routing
  - Onion routers form an overlay network
    - Communication between onion routers is encrypted
    - Chaun Mix: Store and forward device
      - Accepts fixed length messages
      - Performs cryptographic transformation
      - Forwards message to next destination in random order

Chaun Mixer with Public Keys

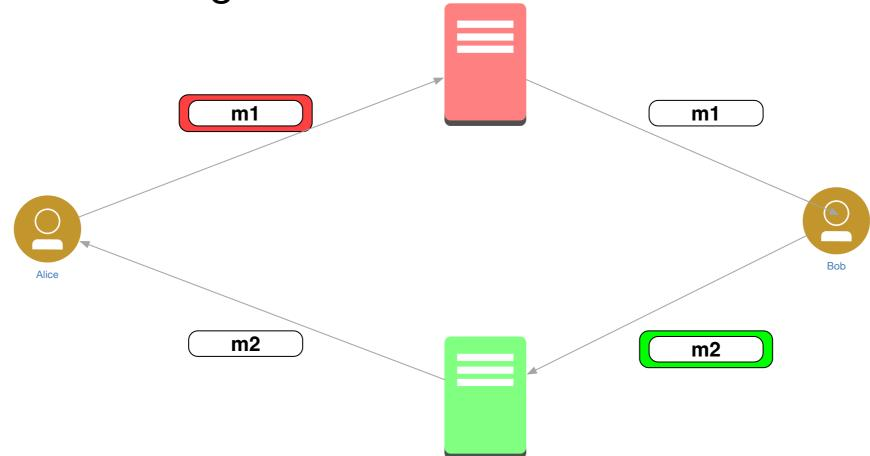


Even one Honest Chaun Mixer preserves privacy in the channel



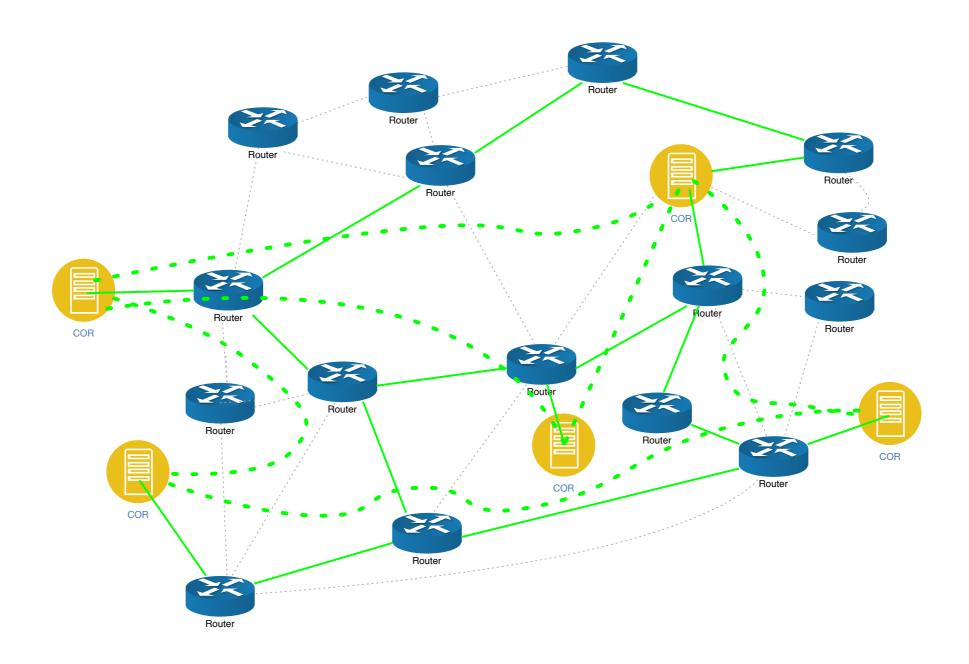
- Anonymous Return Address:
  - Alice selects a different return mixer in her request

 Cannot establish that Alice and Bob are communicating



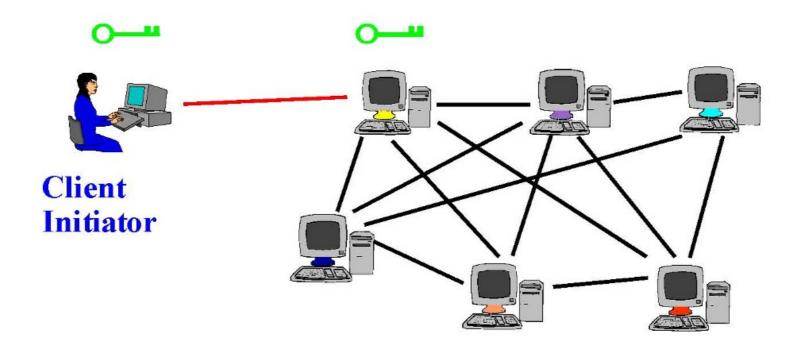
- Adversary observing:
  - Can tell that Alice is communicating
  - Can tell that Bob is communicating
  - Cannot tell what Alice is saying and to whom she is talking
  - Cannot tell what Bob is saying and to whom he is talking
- Adversary that compromised a mixer:
  - At starting point: knows that Alice is communicating
  - At ending point: knows that Bob is communicating
  - In between:
    - Privacy is maintained

- Onion Routing
  - Setup: Initiator creates an onion
    - Defines path through network
    - Specifies properties of the connection
      - Crypto used, Symmetric keys, ...
    - Route follows TCP connections between Core Onion Routers (COR)

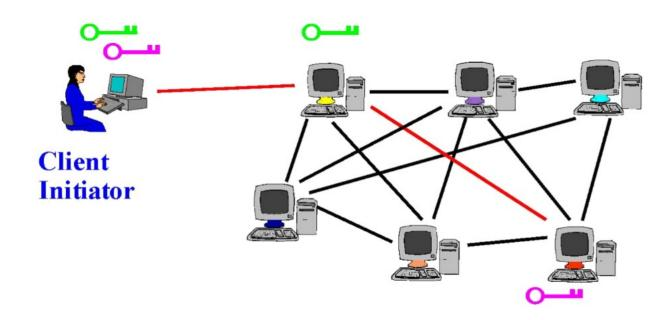


COR connections form an overlay network

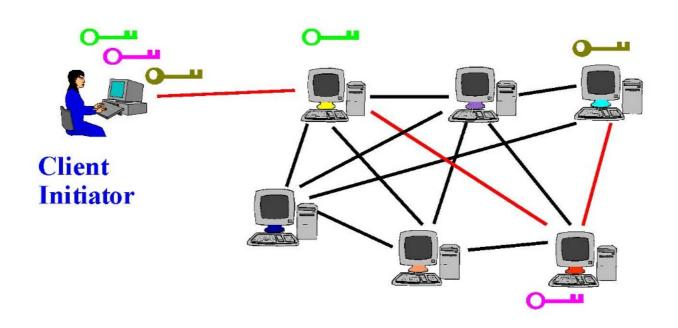
- Tor Circuit Setup:
  - Client proxy establishes secret key with relay node 1



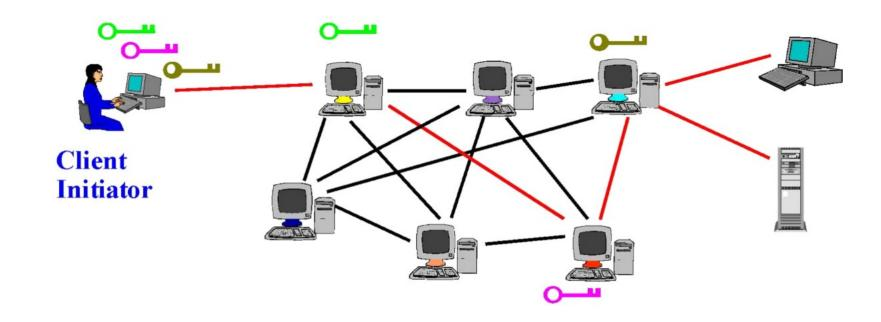
- Tor Circuit Setup
  - Client proxy extends circuit by establishing a secret session key with relay node 2



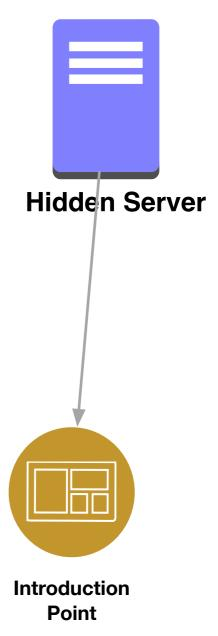
- Tor Circuit Setup
  - Client proxy establishes a secret session key with relay



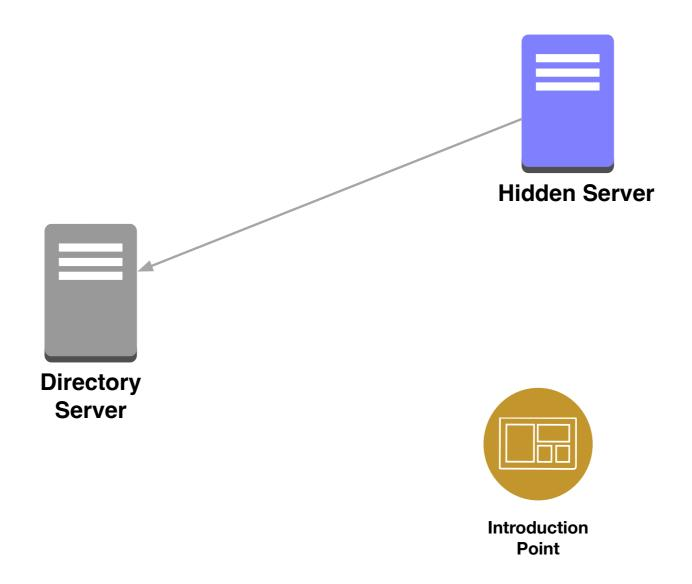
- Tor Circuit Setup
  - Client application connects and communicates over the established circuit
  - Datagrams are encrypted / decrypted at each link



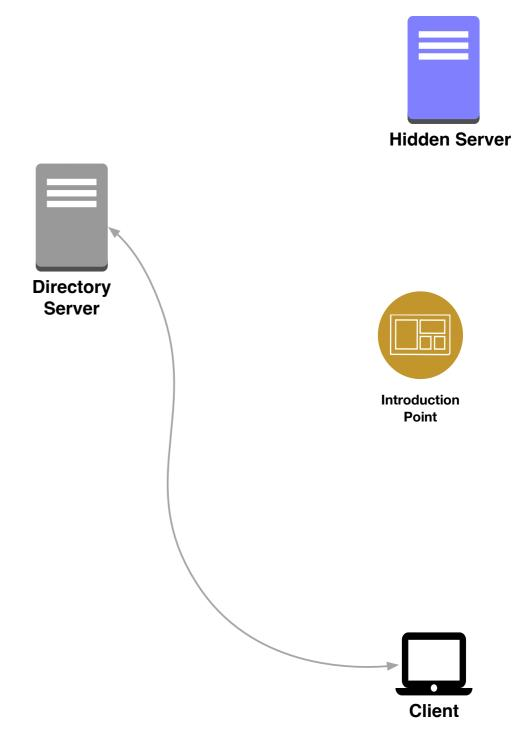
- A hidden server contacts a Tor node and establishes a connection
  - Connection is kept "forever"



- Hidden server then contacts the directory server
  - To publish contact information



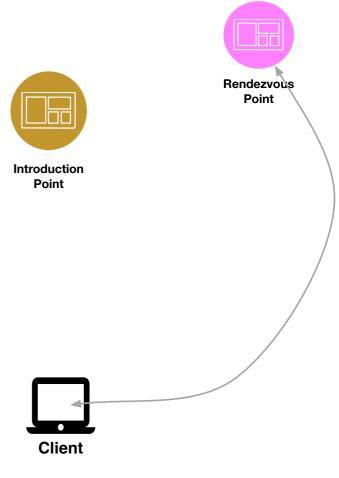
- A client approaches the directory server for service
- Directory server returns contact data for hidden server
- This includes data on Introduction Point



- Client selects a node to act as Rendezvous Point
  - Asks it to listen for connections from a hidden service on client's behalf







 Client now contacts Introduction Point with address of Rendezvous Point



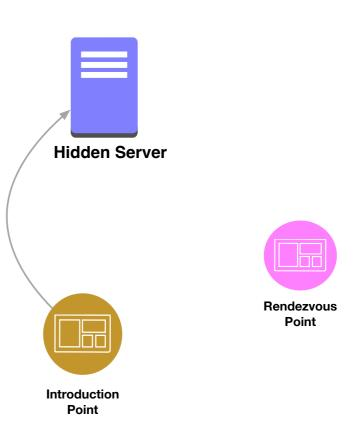






 Introduction Point forwards this to the Hidden Server

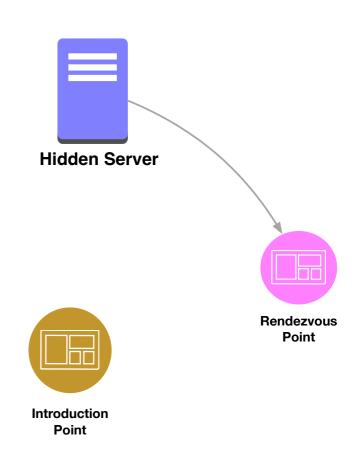






 Hidden Server connects to Rendezvous Point to be connected to waiting circuit



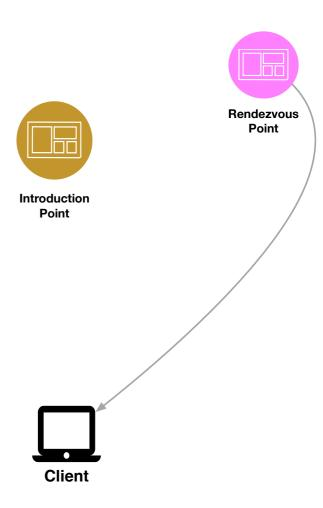




 Rendezvous point reconnects to client

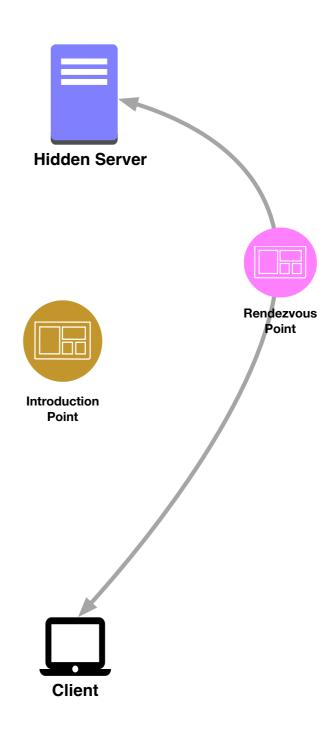






 Hidden Server and Client have now established a Tor connection





- All connections use Onion Routing
  - Client does not know the IP address of Hidden Server, but IP address of Rendezvous Point
  - Hidden Server does not know the IP address of Client, but IP address of Rendezvous Point
  - Rendezvous Point does not know the IP address of Hidden Server nor of Client
  - Tor: At least three different random nodes between Hidden Server and Rendezvous Point and two nodes between Client and Rendezvous Point

- Tor does not provide absolute security
  - But it provides practical anonymity
    - For example, it is used in communication between victims of sexual assault and helping organizations
  - It is also an enabler of crime, just like bit-coin

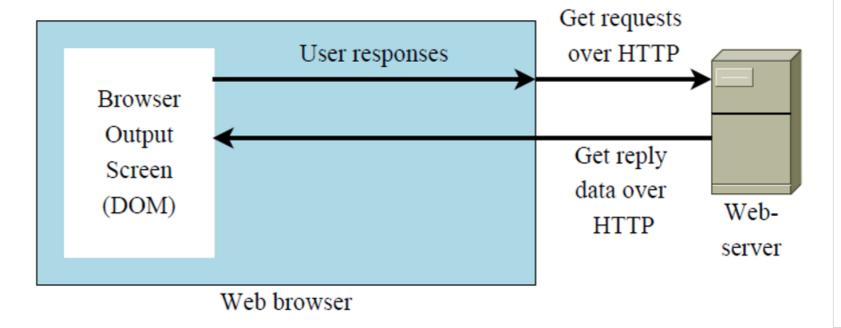
- Shift away from class request-response, to asynchronous communication
- Web browsers request data without human intervention (e.g., without clicking on link/button)
- Such requests can mask latency or limited bandwidth
  - pre-fetching
  - displaying before all data has arrived
- HTTP requests are becoming automated, rather than human generated
- AJAX is one such supporting technology

- AJAX acronym for Asynchronous JavaScript and XML
  - Despite name, doesn't have to be XML (often JSON, a JavaScript text-based notation)
  - Not stand-alone language or technology
  - Methods for client-side code to create Web applications
- Clients send and receive data asynchronously, without interfering with display

- AJAX uses:
  - Javascript (for altering page)
  - XML or JSON (for information exchange)
  - ASP or JSP (server side)
- Key is the XMLHttpRequest object
- All modern browsers support XMLHttpRequest object
  - Note: IE5 and IE6 uses an ActiveXObject.XMLHttpRequest object exchanges data with server asynchronously
  - Update parts of Web page, without reloading whole page

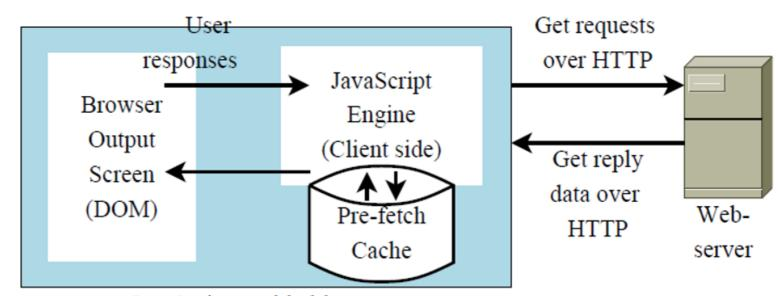
#### (a) Classic Web browsing





#### (b) AJAX enabled Web browsing

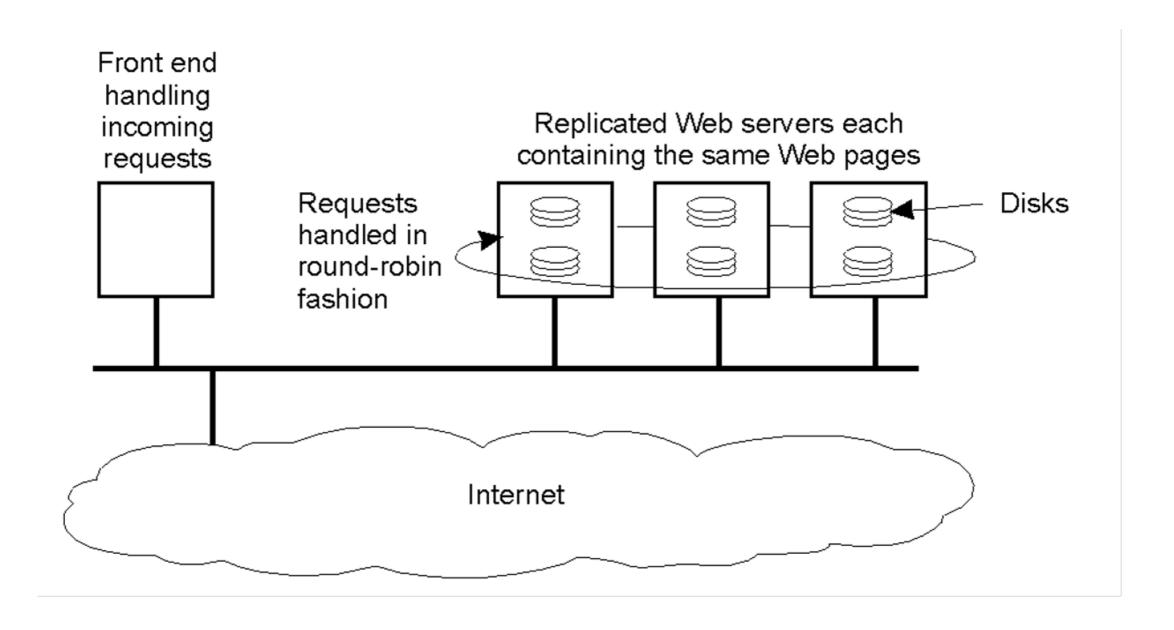




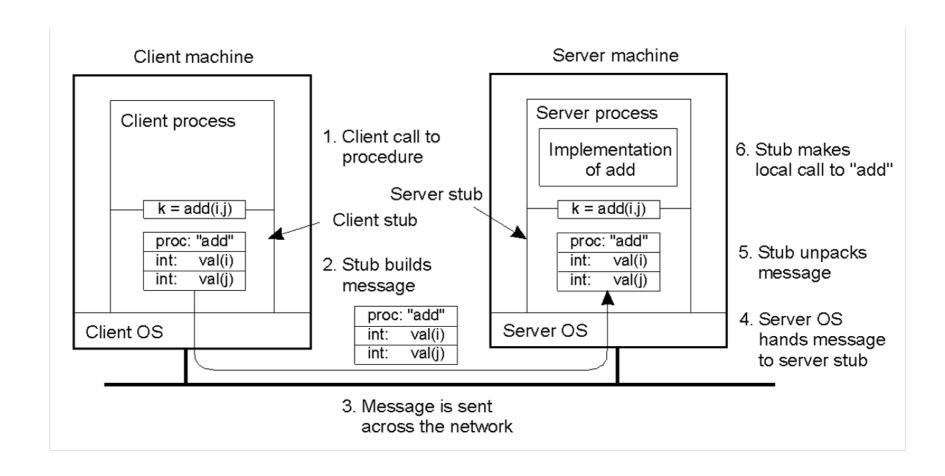
JavaScript-enabled-browser (e.g. Firefox, IE, Safari)

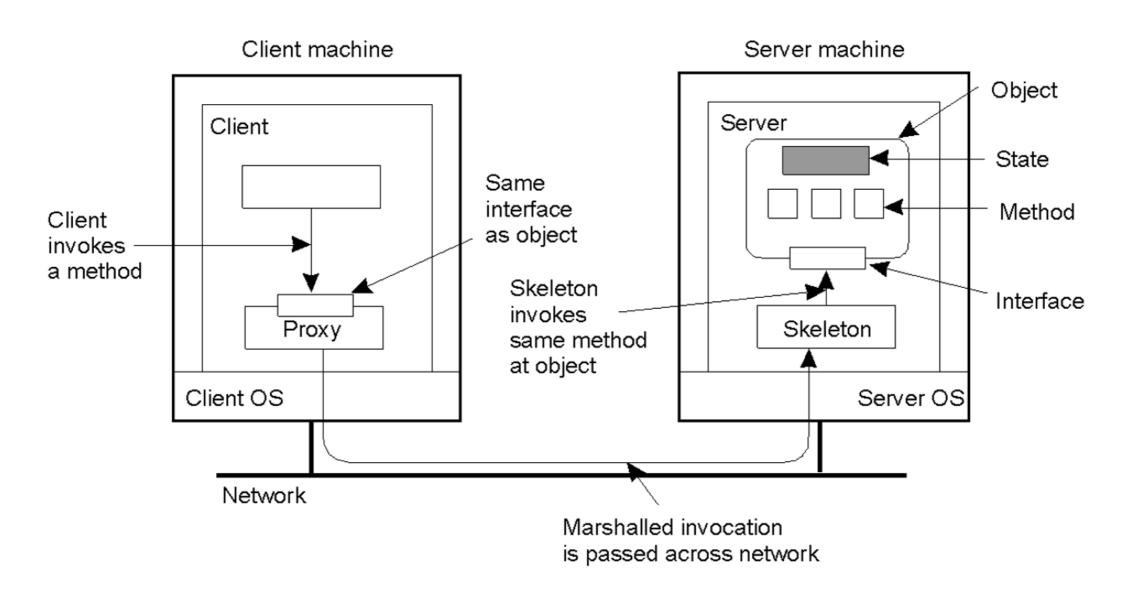


Thomas Schwarz, SJ



- Remote procedure calls
  - "Old Architecture"



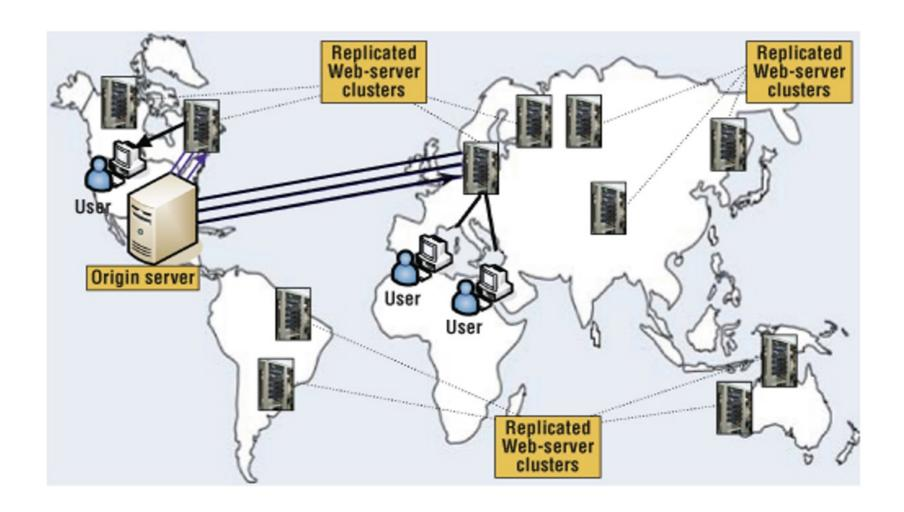


**Distributed Objects** 

- 1998 1st CDNs appear. Save \$ by putting more web sites on a CDN, reliability and scalability without expensive hardware and management
- 1999 several companies (Akamai, Mirror Image) became the specialists in providing fast and reliable delivery of Web content, earning large profits
- 2000 U.S. only, CDNs are a huge market generating \$905 millions, reaching \$12 billion by 2007
- 2001 the flash crowd event (numerous users access a web site simultaneously), e.g., Sept. 11 2001 when users flooded popular news sites, making the sites unavailable. Flash events transfer more \$ to CDN sale income
- 2002 Large-scale ISPs (AT&T) tend to build their own CDN functionality, providing customized services

- What: Geographically distributed network of Web servers around the globe (by an individual provider, E.g. Akamai).
- Why: Improve the performance and scalability of content retrieval.
- How: Allow several content providers to replicate their content in a network of servers.

Example: Akamai



- One of the main goals of CDNs is to put content provider in control over how her content is cached
- Content provider signs a contract with CDN
  - Contract specifies how content can be cached
- Contract also means CDN will follow what content provider wants
- CDNs typically charge per-byte of traffic served
- CDNs can be used for any kind of content
  - Typically main use is for web content
- Streaming media has also been delivered over CDNs

- Original servers
- A set of surrogate servers or CDN servers
  - Geographically distributed worldwide
  - Cache original servers' content
- Routers
  - deliver the client's requests to a best fitted CDN server (latency, load balancing, etc)
- Network elements
  - Distribute content from the original servers to surrogate/CDN servers
- Accounting mechanism
  - Provide logs and accounting info. to the original servers

- Users send requests to origin server
- Requests somehow intercepted by redirection service
- Redirection service forwards user's request to the "best" CDN content server
- Content served from the CDN content server

#### DNS redirection

 Authoritative DNS server is controlled by the CDN infrastructure. Distributes the load to the various CDN servers depending whatever policy (e.g. round-robin, least loaded CDN server, geographical distance etc.) using DNS trick.

#### URL rewriting

 Main page still comes from the origin server, but URL for the embedded objects, e.g. images, clips are rewritten, which points to a any of the CDN server. Some vendors rewrite using hostname and some uses IP address directly.

- Full redirection
  - Any request for origin server is redirected to CDN
  - Basically, CDN takes control of content provider's DNS zone
- Partial redirection
  - Content provider marks which objects are to be served from CDN
  - Typically, larger objects like images are selected
    - Refer to images as: <img src=http://cdn.com/foo/bar/ img.gif>

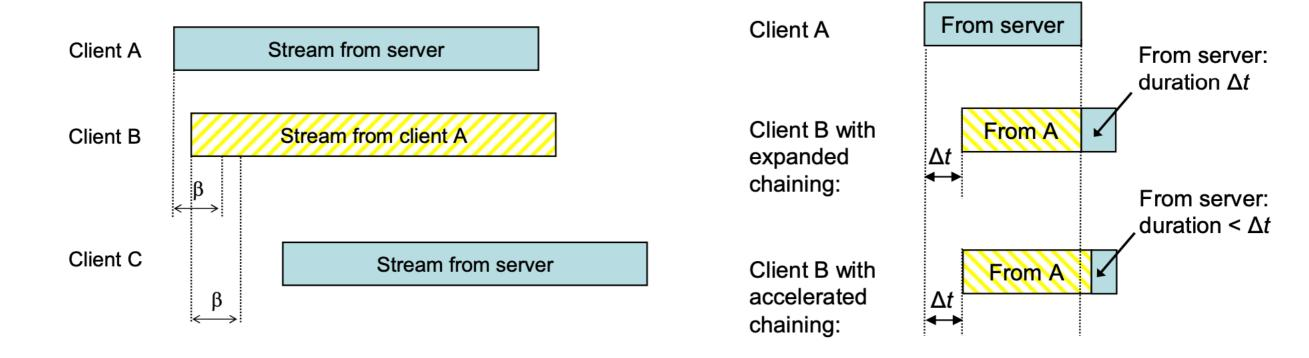
- DNS redirection
  - Vulnerable to position of DNS server

URL rewrite

```
index.html
<HTML>
<BODY>
<A HREF="/about_us.html"> About Us </A>
<IMG SRC="www.clearway1.net/www.yahoo.com/img1.gif">
<IMG SRC="www.clearway2.net/www.yahoo.com/img2.gif">
<IMG SRC="www.clearway2.net/www.yahoo.com/img2.gif">
<IMG SRC="10.20.30.2/www.yahoo.com/img3.gif">
</BODY>
</HTML>
```

#### Video on Demand

- Chaining:
  - Clients transfer data as well



#### Bit Torrent

- Used for
  - Content distribution
  - Game Patching Systems
  - •

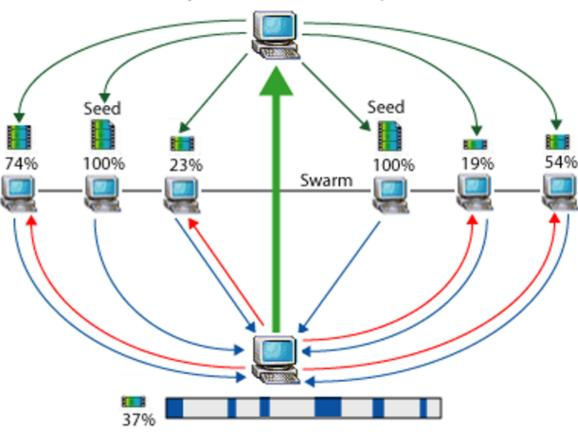
#### **Bit Torrent**

- P2P System:
  - Peers:
    - Download files
    - Distribute to other peers
  - Seeds
    - Host files
    - Distribute to peers
    - Determine the speed of the download

#### **Bit Torrent**

- Trackers:
  - Delegate transfer speeds
  - Keep tabs on transfers
  - Block banned users
  - Block peers from abuse
  - Verify content availability

BitTorrent tracker identifies the swarm and helps the client software trade pieces of the file you want with other computers.



Computer with BitTorrent client software receives and sends multiple pieces of the file simultaneously.

©2005 HowStuffWorks



# Traffic Shaping

# Traffic Shaping Goals

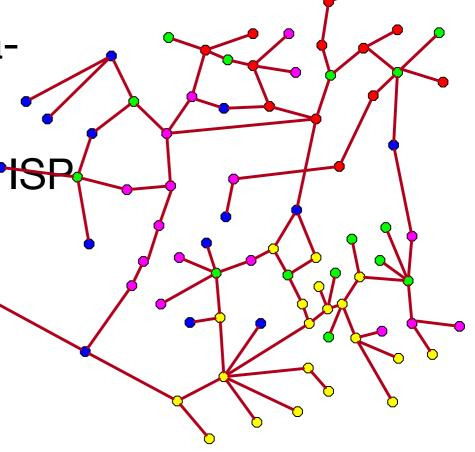
- ISP limit peak traffic
  - Economic reasons:
    - Get charged for peak usage by other ISP for cross ISP traffic
    - Do not want to support rival technologies
      - E.g. Telephone company vs. other VoIP
  - Quality of service:
    - Bulk, P2P receive lower priority

 P2P technology uses a virtual overlay network

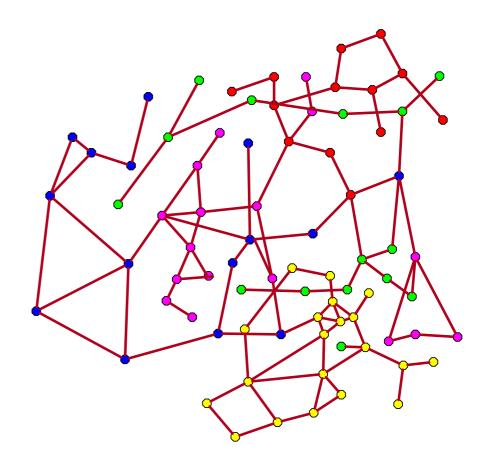
 Formed without regard to real infrastructure

Tends to have many links crossing ISP boundaries

And therefore incur charges



- Delay packages that set up the overlay network
  - If they cross ISP boundaries
  - P2P now forms an overlay network where most links are with the same ISP
- With some P2P:
  - Possible that overlay network components exist only inside one ISP network
- Result: Less charges for cross-ISP traffic



- Example: Gnutella
  - Gnutella user wants a file
    - Gnutella floods peers with queries
    - If peer finds it, starts sending file
  - ISP:
    - Delay query message to cross-ISP peers
      - Favor "own" peers: More likely to be selected for download
    - Result:
      - Bulk traffic within ISP
      - Gnutella might break into sub-Gnutellas, each within an ISP

- BitTorrent:
  - Users that download the same resource form a swarm
    - Each user who downloads also uploads to later members of the swarm
  - Used by Blizzard to distribute its games
  - But piracy creates legal problems for ISP
  - By slowing down BitTorrent traffic:
    - ISP can discourage its use

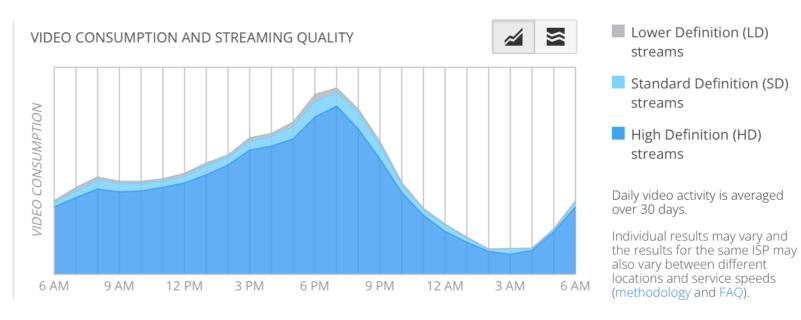
# Controlling Streaming

#### AT&T - Other in Washington County Change Location



Users on networks rated as Standard Definition should expect smooth playback on standard-definition YouTube videos (360p) and may experience occasional interruptions on high-definition YouTube videos (720p and above).

If you're experiencing issues playing your video, try these troubleshooting tips.



## Throttling

- Routers can use deep packet inspection
  - Determines type of traffic
  - Set up rules:
    - Time of day
    - Network load
    - User behavior
  - Use rules based on result
    - blocking or inserting a TCP Fin / TCP Res package
    - Drop packets
    - Modify TCP advertised window size -> sender slows down
    - Modify protocol messages



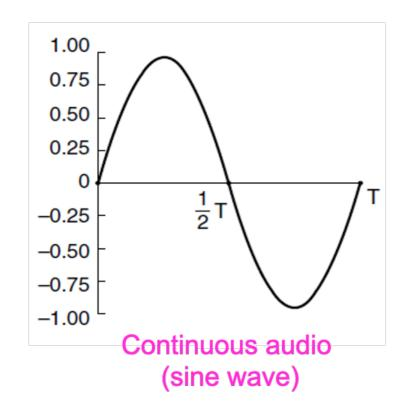
Streaming Audio and Video

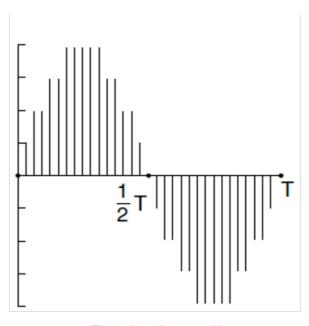
#### Streaming Audio and Video

- Audio and video have become key types of traffic, e.g., voice over IP, and video streaming.
  - Digital audio
  - Digital video
  - Streaming stored media
  - Streaming live media
  - Real-time conferencing

## Digital Audio

- ADC (Analog-to-Digital Converter) produces digital audio from a microphone
  - Telephone: 8000 8-bit samples/second (64 Kbps)
  - Computer audio is usually better quality (e.g., 16 bit)

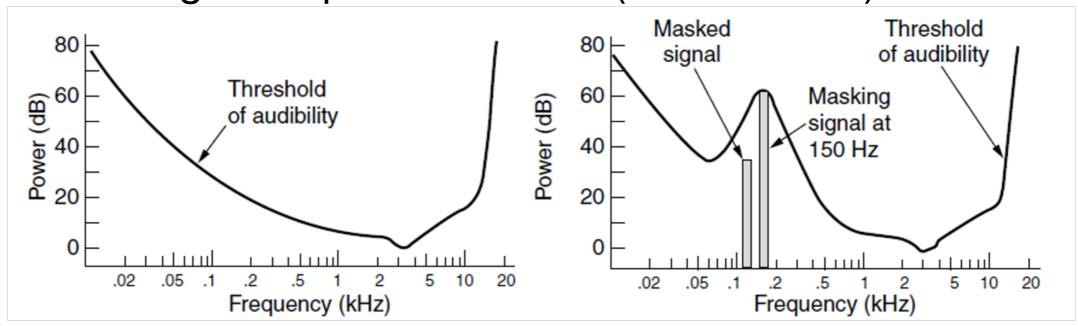




Digital audio (sampled, 4-bit quantized)

## Digital Audio

- Digital audio is typically compressed before it is sent
  - Lossy encoders (like AAC) exploit human perception
  - Yields large compression ratios (can be >10X)

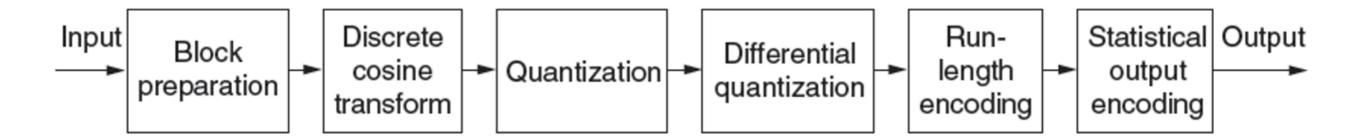


Sensitivity of the ear varies with frequency

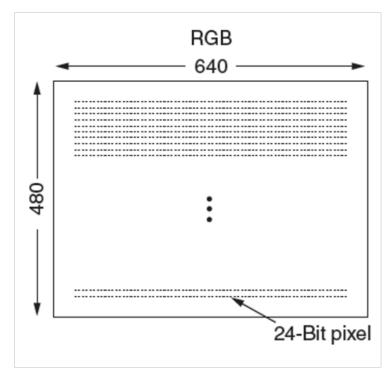
A loud tone can mask nearby tones

- Video is digitized as pixels (sampled, quantized)
  - TV quality: 640x480 pixels, 24-bit color, 30 times/sec
  - Video is sent compressed due to its large bandwidth
    - Lossy compression exploits human perception
      - E.g., JPEG for still images, MPEG, H.264 for video
      - Large compression ratios (often 50X for video)
    - Video is normally > 1 Mbps, versus >10 kbps for speech and >100 kbps for music

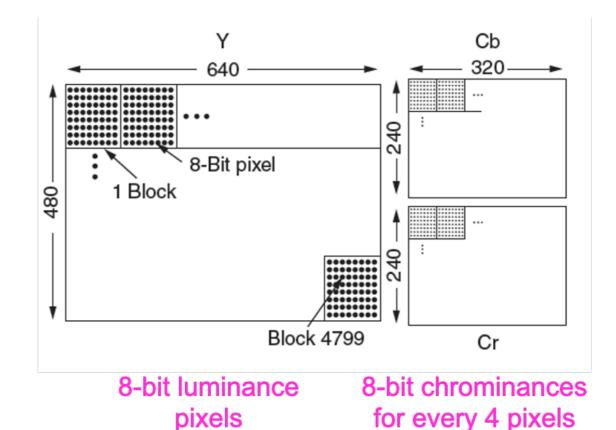
JPEG Image Compression



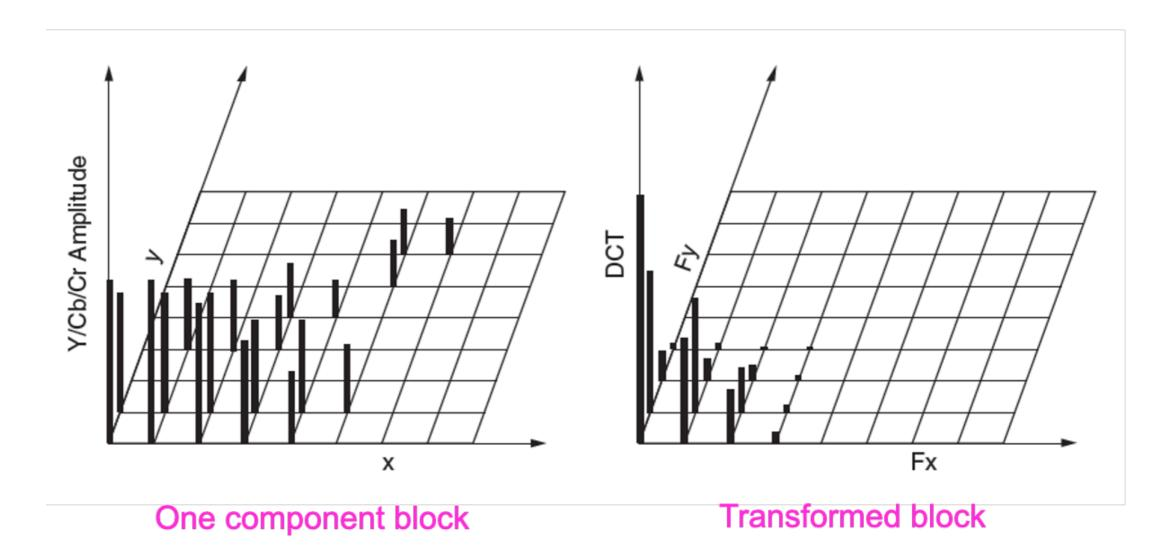
- Step 1: Map pixels to luminance /chrominance color space
  - Sub-sample chrominance



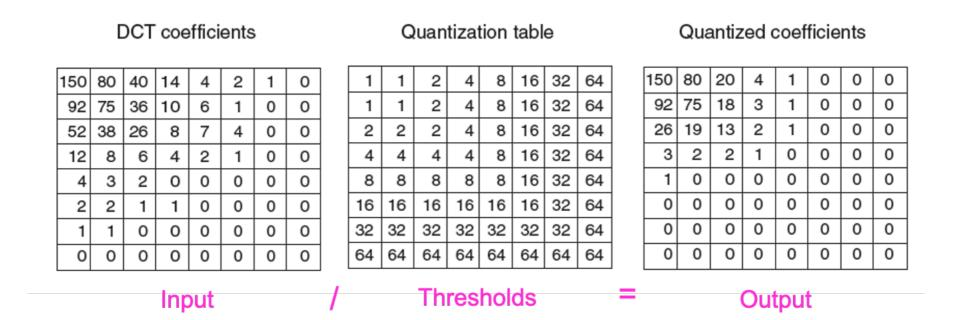
Input 24-bit RGB pixels



 Step 2: Transform each block with Discrete Cosine Transformation (DCT)



- Step 3: Divide DCT components by thresholds
- Step 4: Use a "quantization table" to reduce the number of bits in the DCT representation



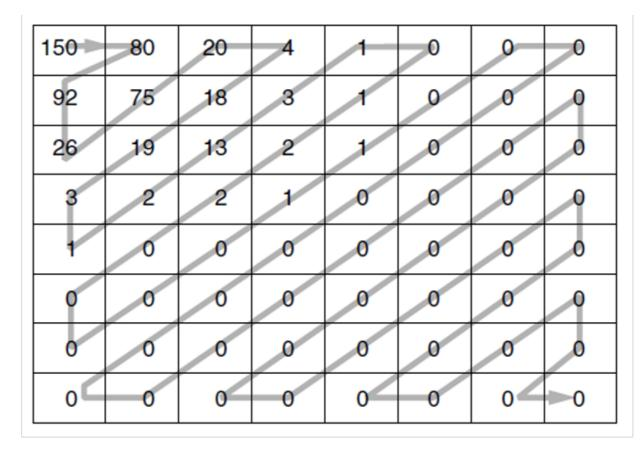
- Example:
  - Reduction to 5%



Original

Compressed

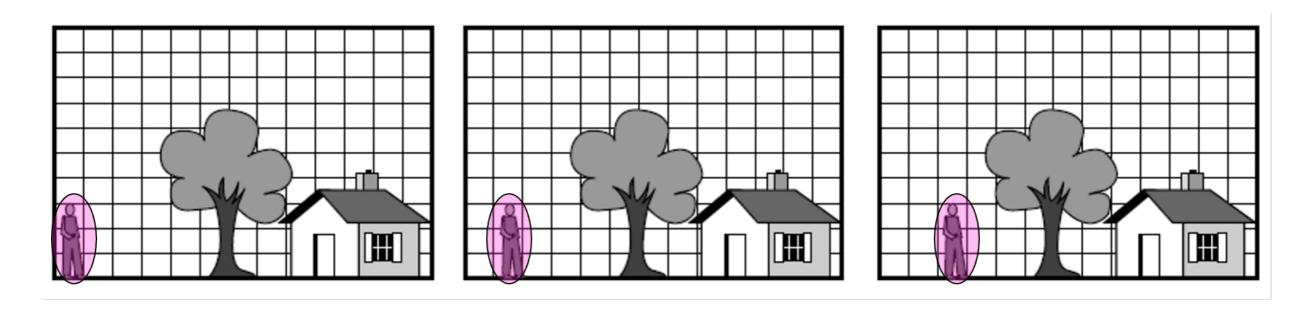
- Step 5: Use a zig-zag pattern to replace the 2d array with a 1d array
- Step 6: Use a Huffman encoding on the values



Order in which the block coefficients are sent

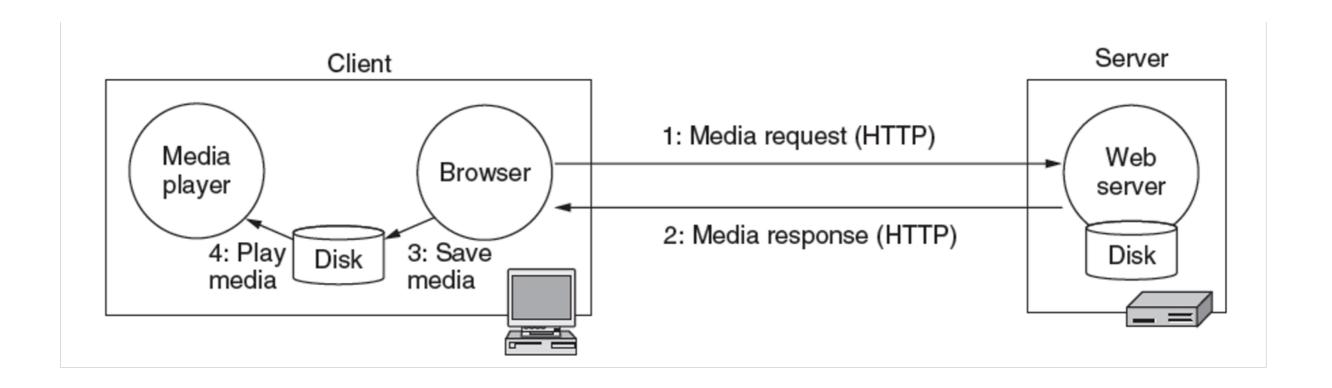
- Huffman codes:
  - Various length code
  - Frequent patterns are encoded with shorter bit strings

- MPEG
  - Variety of different compression standards
  - General Technique:
    - Three types of frames:
      - I (Intra-coded) frames are self-contained
      - P (Predictive) frames use block motion predictions
      - B (Bidirectional) frames may base prediction on future frame

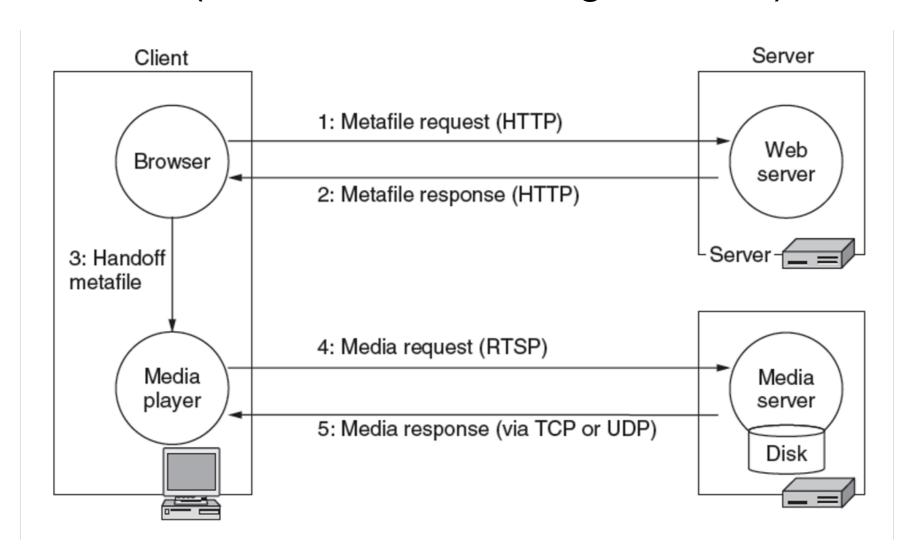


Three consecutive frames with stationary and moving components

- A simple method to stream stored media, e.g., for video on demand, is to fetch the video as a file download
  - But has large startup delay, except for short files



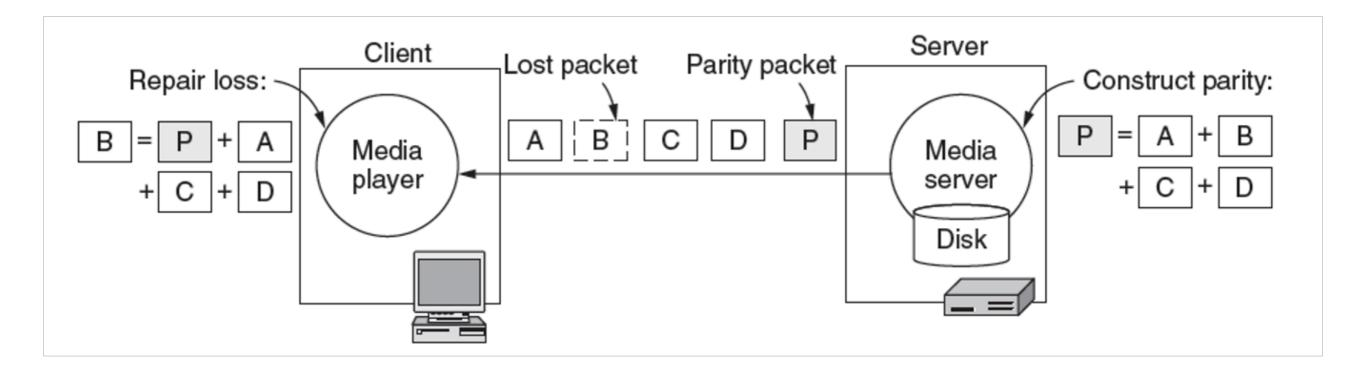
- Effective streaming starts the playout during transport
  - With RTSP (Real-Time Streaming Protocol)



Key Problem: How to deal with transmission errors

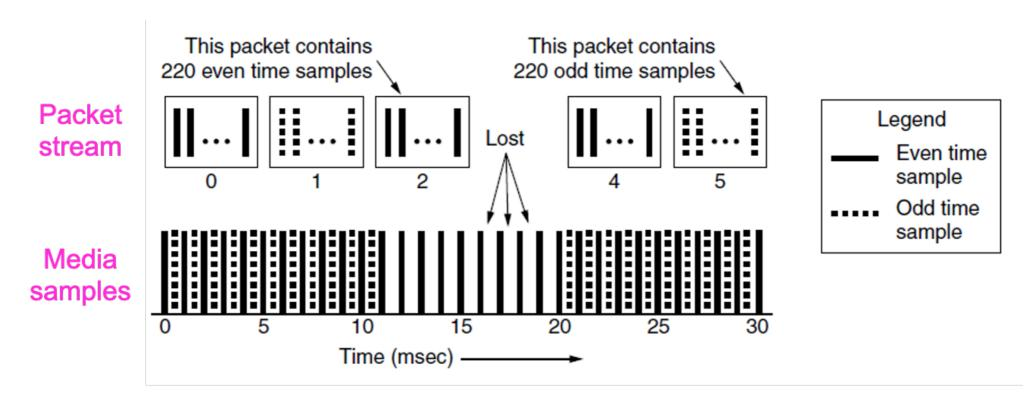
Strategy	Advantage	Disadvantage
Use reliable transport (TCP)	Repairs all errors	Increases jitter significantly
Add Forward Error Correction (e.g., parity)	Repairs most errors	Increases overhead, decoding complexity and jitter
Interleave media	Masks most errors	Slightly increases decoding complexity and jitter

Example: Include parity frame



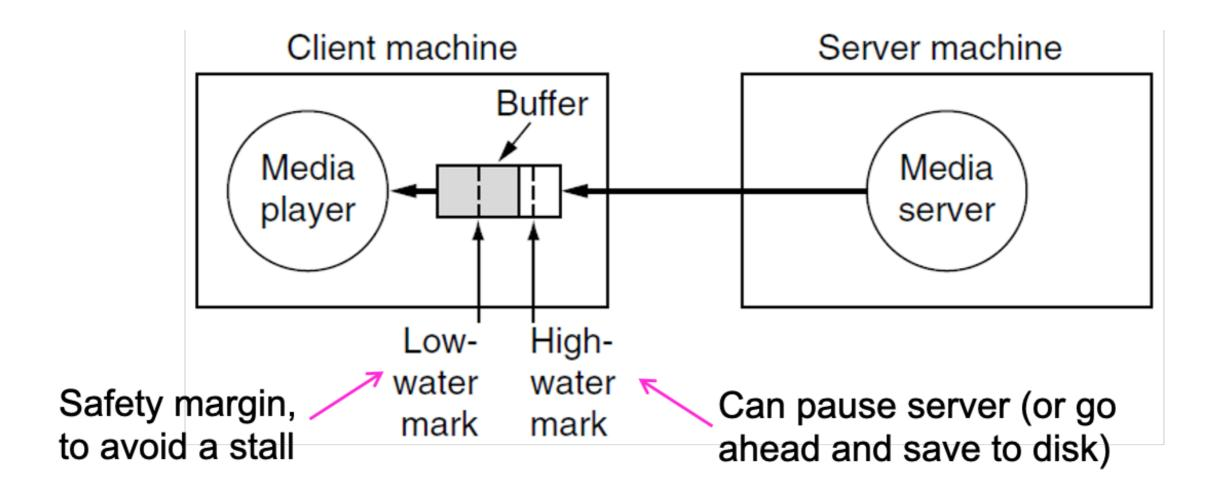
 Need to buffer longer because all frames in the reliability group are needed

- Can use interleaving
  - Segments belong to an even and an odd stream
  - Reduces impact of losses



Loss reduces temporal resolution; doesn't leave a gap

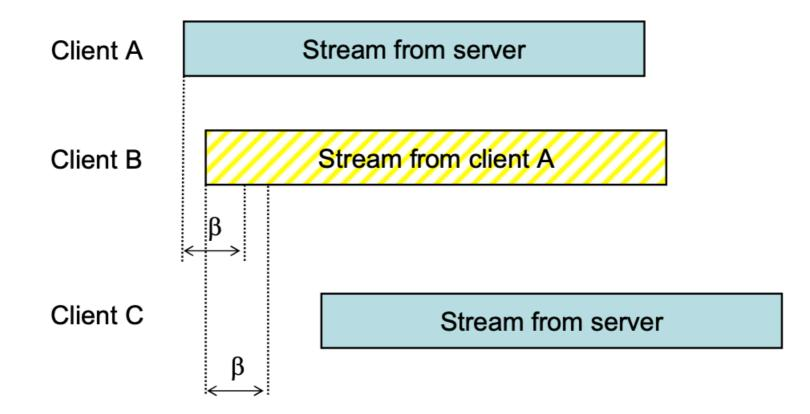
- To prevent jitter: Need to buffer
  - Match service rate to display rate over time



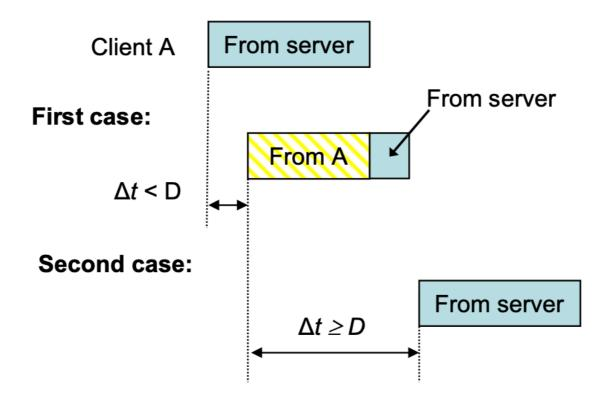
- RTSP commands
  - Sent from player to server to adjust streaming

Command	Server action
DESCRIBE	List media parameters
SETUP	Establish a logical channel between the player and the server
PLAY	Start sending data to the client
RECORD	Start accepting data from the client
PAUSE	Temporarily stop sending data
TEARDOWN	Release the logical channel

- P2P solutions:
  - Reduce server farm by forcing clients to be servers as well
  - Chaining protocols



 Expanded chaining allows the client to stop serving when they no longer consume



- Bit-Torrent
  - Clients (peers) forward all content to other peers
  - Files are broken into small pieces (chunks)
  - Downloaded to users in a group (swarm)
  - While downloading, users upload to others in the swarm

- Bit-Torrent
  - Organize data transfer: which peers have what, who do we serve chunks
  - Churn: Peers come and go
  - Fairness: Leechers do not upload

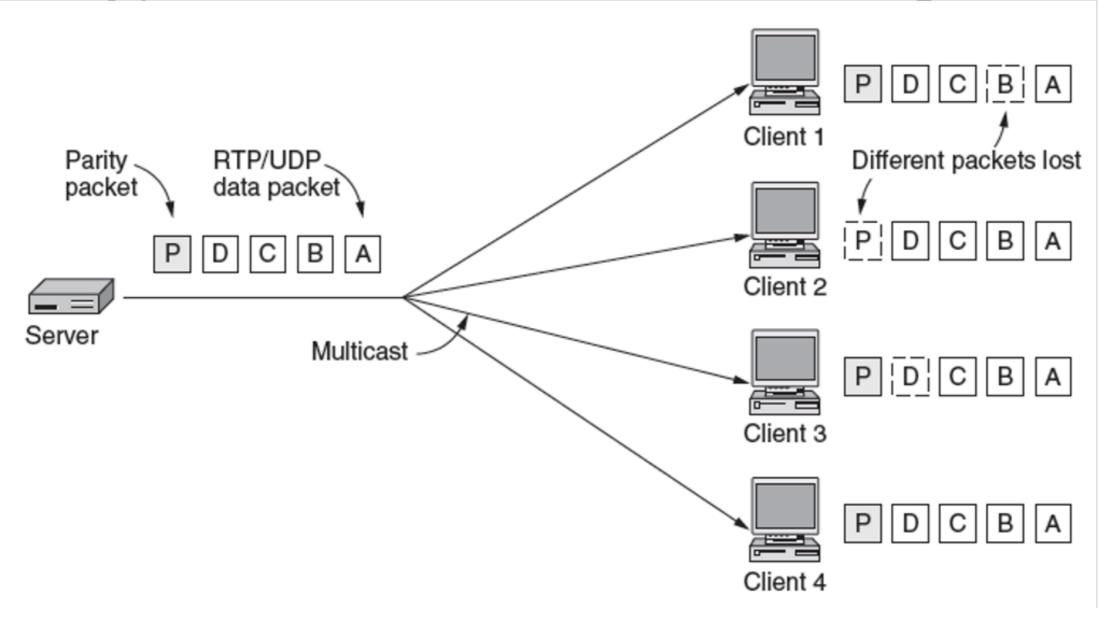
- Bit-Torrent
  - Centralized tracker
    - Collects information on peers
    - Responds to requests
  - Rechoking favors cooperative peers

# Streaming Live Content

- Streaming live media is similar to the stored case plus:
  - Can't stream faster than "live rate" to get ahead
  - Usually need larger buffer to absorb jitter
- Often have many users viewing at the same time
  - UDP with multicast greatly improves efficiency. It is rarely available, so many TCP connections are used.
  - For very many users, content distribution is used [later]

# Streaming Live Content

Parity protection more efficient with multicasting



# Streaming Live Content

